

Mathematisch-Naturwissenschaftliche Fakultät

Vittoria Sposini | Denis S Grebenkov | Ralf Metzler | Gleb Oshanin | Flavio Seno

Universal spectral features of different classes of random-diffusivity processes

Suggested citation referring to the original publication: New Journal of Physics 22 (2020) 6, 063056 DOI https://doi.org/10.1088/1367-2630/ab9200 ISSN (online) 1367-2630

Postprint archived at the Institutional Repository of the Potsdam University in: Postprints der Universität Potsdam

Mathematisch-Naturwissenschaftliche Reihe; 999
ISSN 1866-8372
https://nbn-resolving.org/urn:nbn:de:kobv:517-opus4-476960
DOI https://doi.org/10.25932/publishup-47696

New Journal of Physics

The open access journal at the forefront of physics



Published in partnership with: Deutsche Physikalische Gesellschaft and the Institute of Physics



OPEN ACCESS

RECEIVED
23 February 2020

REVISED 6 May 2020

ACCEPTED FOR PUBLICATION 11 May 2020

PUBLISHED 26 June 2020

Original content from this work may be used under the terms of the Creative Commons Attribution 4.0 licence.

Any further distribution of this work must maintain attribution to the author(s) and the title of the work, journal citation and DOI.



PAPER

Universal spectral features of different classes of random-diffusivity processes

Vittoria Sposini^{1,2}, Denis S Grebenkov³, Ralf Metzler^{1,7}, Gleb Oshanin^{4,5} and Flavio Seno⁶

- ¹ Institute for Physics & Astronomy, University of Potsdam, 14476 Potsdam-Golm, Germany
- ² Basque Centre for Applied Mathematics, 48009 Bilbao, Spain
- ³ Laboratoire de Physique de la Matière Condensée (UMR 7643), CNRS—Ecole Polytechnique, IP Paris, 91128 Palaiseau, France
- ⁴ Sorbonne Université, CNRS, Laboratoire de Physique Théorique de la Matière Condensée (UMR 7600), 4 Place Jussieu, 75252 Paris Cedex 05, France
- ⁵ Interdisciplinary Scientific Center J-V Poncelet (ISCP), CNRS UMI 2615, 11 Bol. Vlassievsky per., 119002 Moscow, Russia
- ⁶ INFN, Padova Section and Department of Physics and Astronomy "Galileo Galilei", University of Padova, 35131 Padova, Italy
- ⁷ Author to whom any correspondence should be addressed.

E-mail: rmetzler@uni-potsdam.de

Keywords: diffusion, power spectrum, random diffusivity, single trajectories

Abstract

Stochastic models based on random diffusivities, such as the diffusing-diffusivity approach, are popular concepts for the description of non-Gaussian diffusion in heterogeneous media. Studies of these models typically focus on the moments and the displacement probability density function. Here we develop the complementary power spectral description for a broad class of random-diffusivity processes. In our approach we cater for typical single particle tracking data in which a small number of trajectories with finite duration are garnered. Apart from the diffusing-diffusivity model we study a range of previously unconsidered random-diffusivity processes, for which we obtain exact forms of the probability density function. These new processes are different versions of jump processes as well as functionals of Brownian motion. The resulting behaviour subtly depends on the specific model details. Thus, the central part of the probability density function may be Gaussian or non-Gaussian, and the tails may assume Gaussian, exponential, log-normal, or even power-law forms. For all these models we derive analytically the moment-generating function for the single-trajectory power spectral density. We establish the generic $1/f^2$ -scaling of the power spectral density as function of frequency in all cases. Moreover, we establish the probability density for the amplitudes of the random power spectral density of individual trajectories. The latter functions reflect the very specific properties of the different random-diffusivity models considered here. Our exact results are in excellent agreement with extensive numerical simulations.

1. Introduction

Diffusive processes came to the attention of the broader scientific community with the experiments on 'active molecules' by Brown, who reported the jittery motion of granules of '1/4000th to 1/5000th of an inch in length' contained in pollen grains as well as control experiments on powdered inorganic rocks [1]. In the mid-19th century physician-physiologist Fick published his studies on salt fluxes between reservoirs of different concentrations connected by tubes [2]. To quantify the observed dynamics Fick introduced the diffusion equation ('Fick's second law') for the spatio-temporal concentration profile. A major breakthrough was the theoretical description of 'Brownian motion' and the diffusion equation in terms of probabilistic arguments by Einstein [3], Smoluchowski [4], and Sutherland [5]. Concurrently Pearson introduced the notion of the 'random walk' [6], and Langevin proposed the intuitive picture of the random force and the stochastic Langevin equation [7].

More recently, major advances in experimental techniques such as superresolution microscopy continue to provide unprecedented insight into the motion of submicron and even fluorescently tagged molecular tracers in complex environments such as living biological cells [8–11]. Concurrently, simulations are becoming ever more powerful and reveal the molecular dynamics in systems such as lipid membranes [12] or internal protein motion [13]. The data resulting from such complex systems unveil a number of new phenomena in the stochastic particle motion and thus call for new theoretical concepts [14–16] on top of already known approaches [17–19].

Among these new insights is that endogenous and introduced tracers in living biological cells perform anomalous diffusion of the form $\langle \mathbf{r}^2(t) \rangle \simeq K_\alpha t^\alpha$ in a wide range of systems [8,9,20]. For instance, subdiffusion with $0 < \alpha < 1$ was measured for messenger RNA probes in bacteria cells [21,22], for DNA loci and telomeres in bacteria and eukaryotic cells [22–24], for granules in yeast and human cells [25,26], as well as for the stochastic motion of biological membrane constituents [27,28]. In these cases the slower than Brownian, passive tracer motion is effected by the highly crowded nature of the environment, as can be studied in *in vitro* systems [29,30]. In fact, even small green fluorescent proteins of some 2 nm in size were shown to subdiffuse [31]. Conversely, superdiffusion with $1 < \alpha < 2$ in biological cells is caused by active motion of molecular motors due to consumption of biochemical energy units. Examples include the motor motion itself [32,33], the transport of introduced plastic beads in fibroblast cells [34], RNA cargo in neuron cells [35], and of granules in amoeba [36].

However, even when the mean squared displacement seemingly suggests Brownian motion based on the observation that $\alpha=1$, remarkable effects have been reported recently. Thus, the motion of micron-sized tracer beads moving along nanotubes as well as in entangled polymer networks was shown to be 'Fickian' $(\alpha=1)$ yet the measured displacement distribution exhibited significant deviations from the expected Gaussian law: namely, an exponential distribution of the form $P(\mathbf{r},t) \propto \exp(-|\mathbf{r}|/\lambda(t))$ with $\lambda(t) \propto t^{1/2}$ was observed [37,38]. Similar 'Fickian yet non-Gaussian' diffusion was found for the tracer dynamics in hard sphere colloidal suspensions [39], for the stochastic motion of nanoparticles in nanopost arrays [40], of colloidal nanoparticles adsorbed at fluid interfaces [41–43] and moving along membranes and inside colloidal suspension [44], and for the motion of nematodes [45]. Even more complicated non-Gaussian distributions of displacements were recently observed in *Dictyostelium discoideum* cells [46,47] and protein-crowded lipid bilayer membranes [48]. While in some experiments the non-Gaussian shape of $P(\mathbf{r},t)$ is observed over the entire experimental window, others report clear crossover behaviours from a non-Gaussian shape at shorter time scales to an effective Gaussian behaviour at longer time scales, for instance, see [37,38].

A non-Gaussian probability density along with the scaling exponent $\alpha=1$ of the mean squared displacement can be achieved in the superstatistical approach, in which it is assumed that individual Gaussian densities are averaged over a distribution of diffusivities [49–53]. A microscopic realisation of such a behaviour was proposed for a model of diffusion during a polymerisation process [54]. However, in superstatistics (and in the related process called generalised grey Brownian motion [55–57]) the distribution is a constant of the motion and thus no crossover behaviour as mentioned above can be described. In order to include such a non-Gaussian to Gaussian crossover models were introduced in which the diffusion coefficient is considered as a stochastic process itself. In this diffusing-diffusivity picture, originally proposed by Chubynsky and Slater [58], the stochastic dynamics of the diffusivity is characterised by a well-defined correlation time above which the diffusivity becomes equilibrated. Concurrently to this equilibration the ensuing form of $P(\mathbf{r},t)$ becomes effectively Gaussian. Random-diffusivity models have since then been developed and analysed further, and their application is mainly the diffusive dynamics in heterogeneous systems [59–70].

In fact, stochastic models based on random diffusivities are ubiquitous in financial mathematics for the modelling of stock price dynamics. They are commonly known as stochastic volatility models and many different examples have been analysed in order to identify a proper description for the volatility [71]. Among them, one can find diffusion-based models, where the volatility is described with continuous sample paths, as well as more complicated dynamics where, for instance, jumps are also allowed or where the volatility is defined as a function of separate stochastic processes [72]. Financial mathematics hosts a rich variaty of random-diffusivity models, motivated by various aspects of the observed financial market data. Here we present a range of additional, new random-diffusivity models in the context of time series analysis, extending the range of available models beyond the diffusing-diffusivity model developed for Fickian yet non-Gaussian diffusion processes. These may in turn be useful for financial mathematics. As both fields are quickly expanding and new facets are being continuously unveiled, we are confident that the different models introduced here and their detailed features offer the necessary flexibility to account for the new observations.

The central purpose of our study here is twofold. First we analyse several new classes of random-diffusivity models, divided into two groups, jump models and functionals of Brownian motion. For both groups we consider several concrete examples and derive analytic solutions for the probability density function (PDF) $\Pi(x,t)$. The PDF turns out to delicately depend on the precise formulation of the model: the central part may be Gaussian or non-Gaussian, and the tails may be of Gaussian, exponential, log-normal, or even power-law shape. The second goal we pursue here are the *spectral* properties of random-diffusivity processes. Namely, while earlier studies of the random-diffusivity dynamics were mainly concerned with the PDF and the mean squared displacement encoded in the process we assume a different stance and derive the spectral properties of single particle trajectories with finite observation time, geared for the description of contemporary single particle tracking experiments. Such an analysis was worked out in detail for specific systems of normal and anomalous diffusion [73–78], and we here study the commonalities and differences emerging for random-diffusivity scenarios.

Traditionally, power spectral analyses are based on the textbook definition of the spectral density

$$\mu(f) = \lim_{T \to \infty} \frac{1}{T} \left\langle \left| \int_0^T e^{ift} x(t) dt \right|^2 \right\rangle. \tag{1}$$

This definition involves taking the limit of infinite (practically, very long) measurement times as well as averaging over an ensemble (practically, a large number of) of particles, here and in the following denoted by angular brackets, $\langle \cdot \rangle$. Typical single particle tracking experiments, however, are limited in the measurement time, for instance, due to the lifetime of the employed fluorescent tags or the time a particle stays in the microscope focus. At the same time, such experiments are often limited to a relatively small number of individual trajectories. To cater for this common type of experimental situations we avoid taking the long time and ensemble limits by considering the single-trajectory power spectral density (PSD)

$$S_T(f) = \frac{1}{T} \left| \int_0^T e^{ift} x(t) dt \right|^2$$
 (2)

as functions of frequency f and measurement time T. We previously analysed the behaviour of $S_T(f)$ for different diffusion scenarios [76–78] and demonstrated that it is practically useful in the analysis of experimental data [76,77]. In what follows we derive the moment-generating function (MGF) of the PSD (2) for different classes of random-diffusivity processes, including several cases not yet studied in literature. In particular, we obtain the probability density P(A) of the single PSD amplitude, an intrinsically random quantity for a finite-time measurement of a stochastic motion that was demonstrated to be a very useful quantity for the analysis of measured particle trajectories. In addition to analytical derivations we present detailed numerical analyses. This study provides a quite general approach to obtain the PDF for any diffusing-diffusivity model, providing new insights on this class of processes.

This work is structured as follows. We start from section 2 with a description of the model and in section 3 we report general results on the spectral properties of this class of processes. Specific examples of diffusing-diffusivity models are described in sections 4–6. The first example is the well known case in which the diffusivity is modelled as the squared Ornstein–Uhlenbeck process. In the second group of examples we analyse two cases in which the diffusivity is defined as a jump process. The third and last group shows three examples in which the diffusivity is described as a functional of Brownian motion. Finally, in section 7 we draw our conclusions. In the appendix we report details on the explicit derivations of our results.

2. Random-diffusivity processes

We consider a class of one-dimensional stochastic processes x_t that obey the Langevin equation in the Itô convention,

$$\dot{x}_t = \sqrt{2D_0 \Psi_t \xi_t}. (3)$$

Here D_0 is a constant, dimensional coefficient in units length²/time, and in our analysis we will assume the initial condition $x_0=0$. In equation (3) ξ_t denotes a standard Gaussian white noise with zero mean and covariance function $\overline{\xi_t \xi_{t'}} = \delta \left(t - t' \right)$. The bar here and henceforth denotes averaging with respect to the noise ξ_t . Lastly Ψ_t is a positive-definite random function, which multiplies D_0 and thus introduces a time-dependent randomness into the effective noise amplitude. In the following we stipulate that Ψ_t is Riemann-integrable on a finite interval (0,T) such that $\int_0^T dt \Psi_t$ exists with probability 1. Note that the case $\Psi_t \equiv 1$ corresponds to standard Brownian motion, while a deterministic choice of the form $\Psi_t = t^{\alpha-1}$ produces so-called scaled Brownian motion [79,80]. We will here discuss several particular

choices for the random function Ψ_t . In addition to the previously made choice of a squared Ornstein–Uhlenbeck process we will consider the case when Ψ_t is a jump-process, that attains independent, identically distributed random values. We also present several examples when Ψ_t is subordinated to standard unbiased Brownian motion B_t : namely, $\Psi_t = B_t^2/a^2$, where a is a model parameter, $\Psi_t = \Theta(B_t)$, where $\Theta(x)$ is the Heaviside theta function, and geometric Brownian motion $\Psi_t = \exp(-B_t/a)$.

Regardless of the choice of the random function Ψ_t , we can solve the Langevin equation (3) for the trajectory x_t for a fixed realisation of the noise and a given realisation of Ψ_t , to obtain

$$x_t = (2D_0)^{1/2} \int_0^t d\tau \Psi_\tau^{1/2} \xi_\tau. \tag{4}$$

The characteristic function of x_t can be written down in the form

$$\Phi_w = \left\langle \exp\left(\mathrm{i}w(2D_0)^{1/2} \int_0^t \mathrm{d}\tau \Psi_\tau^{1/2} \xi_\tau \right) \right\rangle_{\Psi},\tag{5}$$

where the bar stands for averaging over thermal histories, while the angular brackets denote averaging over the realisations of the random function Ψ_t . The thermal average can be performed straightforwardly to give

$$\Phi_w = \left\langle \exp\left(-D_0 w^2 \int_0^t \mathrm{d}\tau \Psi_\tau\right) \right\rangle_\Psi. \tag{6}$$

The desired PDF $\Pi(x, t)$ can then be written as

$$\mathbf{\Pi}(x,t) = \frac{1}{2\pi} \int_{-\infty}^{\infty} \mathrm{d}w e^{-\mathrm{i}wx} \Phi_w. \tag{7}$$

In the following section 4 we provide several examples with explicit expressions for the probability density, and we will see how different choices of Ψ_t may lead to PDFs of considerably different shapes.

3. General theory

We first obtain exact expressions for the PSD (2) and then study the limiting behaviour for high frequencies.

3.1. Exact expressions for arbitrary frequency and observation time

We investigate the PSD of an individual trajectory x_t encoded in the stochastic dynamics (3) with $t \in (0, T)$,

$$S_T(f) = \frac{1}{T} \int_0^T \mathrm{d}t_1 \int_0^T \mathrm{d}t_2 \, \cos\left(f(t_1 - t_2)\right) x_{t_1} x_{t_2},\tag{8}$$

as function of the frequency f and the observation time T. We determine the MGF and the PDF of the random variable $S_T(f)$.

The MGF of the single-trajectory PSD in (8) is defined as

$$\phi_{\lambda} = \left\langle \overline{\exp\left(-\frac{\lambda}{T} \int_{0}^{T} dt \int_{0}^{T} dt' \cos\left(f(t-t')\right) x_{t} x_{t'}\right)} \right\rangle_{T}$$
(9)

with $\lambda \geqslant 0$. Relegating some intermediate calculations to appendix A we find the following expression for ϕ_{λ} in (9) averaged over thermal noises,

$$\phi_{\lambda} = \frac{1}{4\pi\lambda} \int_{-\infty}^{\infty} dz_1 \int_{-\infty}^{\infty} dz_2 \exp\left(-\frac{z_1^2 + z_2^2}{4\lambda}\right) \left\langle \exp\left(-D_0 \int_0^T dt \Psi_t \left(\int_t^T d\tau Q_\tau\right)^2\right) \right\rangle_{\Psi}, \quad (10)$$

where

$$Q_t = z_1 \frac{\cos(ft)}{\sqrt{T}} + z_2 \frac{\sin(ft)}{\sqrt{T}}.$$
 (11)

Performing the inverse Laplace transform of expression (10) we find the general result for the PDF

$$p(S_T(f) = S) = \frac{1}{4\pi} \int_{-\infty}^{\infty} dz_1 \int_{-\infty}^{\infty} dz_2 J_0\left(\sqrt{\left(z_1^2 + z_2^2\right)S}\right) \left\langle \exp\left(-D_0 \int_0^T dt \Psi_t \left(\int_t^T d\tau Q_\tau\right)^2\right) \right\rangle_{\Psi}, \quad (12)$$

where $J_0(z)$ denotes the Bessel function of the first kind. A more explicit dependence on the frequency f can

be obtained in the form (see appendix A for more details)

$$\phi_{\lambda} = \left\langle \left[1 + \frac{8\lambda D_0}{f^2 T} \int_0^T dt \Psi_t \left(1 - \cos\left(f \left(T - t \right) \right) \right) + \frac{16\lambda^2 D_0^2}{f^4 T^2} \int_0^T dt_1 \Psi_{t_1} \int_0^T dt_2 \Psi_{t_2} \left(\frac{3}{4} + L_f(t_1, t_2) \right) \right]^{-1/2} \right\rangle_{\Psi},$$
(13)

where $L_f(t_1, t_2)$ is defined by the somewhat lengthy expression (A.6).

The expression within the angular brackets in relation (13) is the exact MGF of the PSD of the process x_t in (3) for any fixed realisation of Ψ_t and holds for arbitrary T and arbitrary f. It also represents the exact form of the MGF in the case when Ψ_t is non-fluctuating: as mentioned, in particular, for $\Psi_t = 1$ it describes the MGF in case of standard Brownian motion [76], while the choice $\Psi_t = t^{\alpha-1}$ corresponds to the case of scaled Brownian motion recently studied in [78].

3.2. Exact high frequency limiting behaviour

As already remarked we here concentrate on random processes Ψ_t which, for any finite T, are Riemann-integrable with probability 1, which implies that in the limit $f \to \infty$ certain integrals vanish, as shown in appendix B. As a consequence, expression (13) attains the following exact analytic high-frequency form

$$\phi_{\lambda} \sim \left\langle \left[1 + \frac{8\lambda D_0}{f^2 T} \int_0^T \mathrm{d}t \Psi_t + \frac{12\lambda^2 D_0^2}{f^4 T^2} \left(\int_0^T \mathrm{d}t \, \Psi_t \right)^2 \right]^{-1/2} \right\rangle_{\Psi},\tag{14}$$

in which we dropped the vanishing terms and kept only the leading terms in 1/f.

We note that the Laplace parameter λ appears in the combination $D_0\lambda/f^2$ so that the high-f spectrum of a single-trajectory PSD has the universal form

$$S_T(f) \sim \frac{4D_0 A}{f^2},\tag{15}$$

regardless of the specific choice of Ψ_t . Here A is a dimensionless, random amplitude, which differs from realisation to realisation. This means that the characteristic high-frequency dependence of the PSD can be learned, in principle, from just a single trajectory, in agreement with the conclusions in [76–78].

The MGF Φ_{λ} of the random amplitude A follows from (14) and can be written as

$$\Phi_{\lambda} = \int_{0}^{\infty} dA e^{-\lambda A} P(A)$$

$$= \frac{2}{\sqrt{3}} \int_{0}^{\infty} dp \exp\left(-\frac{4p}{3}\right) I_{0}\left(\frac{2p}{3}\right) \Upsilon(T; \lambda p/T), \tag{16}$$

where $I_0(z)$ is the modified Bessel function of the first kind, and

$$\Upsilon(T;\lambda) = \left\langle \exp\left(-\lambda \int_0^T \mathrm{d}t \Psi_t\right) \right\rangle_{\Psi} \tag{17}$$

is the MGF of the integrated diffusivity (see [64,66])

$$\tau_T = \int_0^T \mathrm{d}t \Psi_t. \tag{18}$$

Relation (16) links the MGFs of A and τ_T . Moreover, note that the characteristic function of the diffusing-diffusivity model in (6) is tightly related to the MGF of τ_T in (17), specifically

$$\Upsilon(T; D_0 w^2) = \Phi_w. \tag{19}$$

As shown in [64] the function $\Upsilon(T; \lambda)$ determines the first-passage time properties of the stochastic process x_t . Here we show how this function controls the high-frequency behaviour of the PSD.

Taking the inverse Laplace transform with respect to the parameter λ we evaluate the PDF of A,

$$P(A) = \frac{2}{\sqrt{3}} \int_0^\infty dz J_0 \left(\left(1 + \frac{1}{\sqrt{3}} \right) \sqrt{2zA} \right) J_0 \left(\left(1 - \frac{1}{\sqrt{3}} \right) \sqrt{2zA} \right) \Upsilon(T; z/T). \tag{20}$$

This exact expression determines the high-f behaviour of the PDF $p(S_T(f) = S)$,

$$p(S_T(f) = S) \sim \frac{f^2}{4D_0} P\left(A = \frac{Sf^2}{4D_0}\right)$$
 (21)

as $f \to \infty$. The exact high-f forms in (16) and (20) will serve as the basis of our analysis for several particular choices of the process Ψ_t in section 4.

Before proceeding, we stop to make several general statements.

(a) Expanding the exponential function on the right-hand side of (16) into the Taylor series in powers of λ we obtain straightforwardly the relation between the moments of A and the moments of the integrated diffusivity τ_T , which is valid for any n,

$$\mathbb{E}\{A^n\} = \left(\frac{3}{4}\right)^{n+1/2} n!_2 F_1\left(\frac{n+1}{2}, \frac{n+2}{2}; 1; \frac{1}{4}\right) \left\langle\frac{\tau_T^n}{T^n}\right\rangle_{\Psi},\tag{22}$$

where ${}_2F_1(a,b;c;z)$ is the Gauss hypergeometric function. Since the moments of τ_T are related to the moments of the process x_T [66] we also find

$$\mathbb{E}\{A^n\} = \left(\frac{3}{4}\right)^{n+1/2} \frac{(n!)^2}{(2n)!} {}_{2}F_{1}\left(\frac{n+1}{2}, \frac{n+2}{2}; 1; \frac{1}{4}\right) \left\langle \frac{x_T^{2n}}{(D_0 T)^n} \right\rangle_{\Psi}. \tag{23}$$

(b) Starting from the results in (22) and (23) we can readily obtain the moments of $S_T(f)$ as well. In particular, if we focus on its average value, we have

$$\langle S_T(f) \rangle = \frac{4D_0 C_1}{f^2 T} \langle \tau_T \rangle_{\Psi} = \frac{2C_1}{f^2 T} \left\langle \overline{x_T^2} \right\rangle_{\Psi}, \tag{24}$$

where $C_1 = (3/4)^{3/2} {}_2F_1(1,3/2;1;1/4)$. This suggests that those random-diffusivity models that display anomalous scaling of the MSD, i.e., $\left\langle \overline{x_T^2} \right\rangle_{\Psi} \not\simeq T$, exhibit ageing behaviour, namely, a dependence of the PSD properties on the trajectory length T.

(c) Equations (15) and (22) permit us to directly access the coefficient of variation γ of the PDF $p(S_T(f) = S)$ in the high-f limit. We get straightforwardly

$$\gamma = \left(\frac{\left\langle \overline{S_T^2(f)} \right\rangle_{\Psi} - \left\langle \overline{S_T(f)} \right\rangle_{\Psi}^2}{\left\langle \overline{S_T(f)} \right\rangle_{\Psi}^2} \right)^{1/2} \approx \left(\frac{\left\langle A^2 \right\rangle_{\Psi} - \left\langle A \right\rangle_{\Psi}^2}{\left\langle A \right\rangle_{\Psi}^2} \right)^{1/2} \\
= \left(\frac{3}{4} \frac{\left\langle x_T^4 \right\rangle_{\Psi}}{\left\langle x_T^2 \right\rangle_{\Psi}^2} - 1 \right)^{1/2} = \left(\frac{9}{4} \frac{\left\langle \tau_T^2 \right\rangle_{\Psi}}{\left\langle \tau_T \right\rangle_{\Psi}^2} - 1 \right)^{1/2} \\
= \left(\frac{9}{4} \frac{\partial_{\lambda}^2 \Upsilon(T; \lambda)|_{\lambda=0}}{\left(\partial_{\lambda} \Upsilon(T; \lambda)|_{\lambda=0}\right)^2} - 1 \right)^{1/2}, \tag{25}$$

which implies that the effective broadness of $p(S_T(f) = S)$ is entirely defined by the first two moments of the random variable τ_T in (18). Specifically, it is independent of D_0 and f when f is only large enough.

(d) The behaviour of the left tail of $p(S_T(f) = S)$ can be assessed in the following way. Note that the product of the two Bessel functions in (20) can be represented as a power series with an infinite radius of convergence (see (C.1) in appendix C). Inserting the expansion in (C.1) in (20) and integrating over z we find

$$P(A) = \frac{2}{\sqrt{3}} \sum_{n=0}^{\infty} \frac{(-1)^n}{n!} \left(\frac{\sqrt{3}+1}{\sqrt{6}}\right)^{2n} {}_{2}F_{1}\left(-n, -n; 1; \frac{1-\sqrt{3}/2}{1+\sqrt{3}/2}\right) \left\langle\frac{T^{n+1}}{T_T^{n+1}}\right\rangle_{\Psi} A^n, \tag{26}$$

if the inverse moments of the variable τ_T exist (and do not grow too fast with n). Therefore, the PDF P(A) is an analytic function of A in the vicinity of A = 0, with

$$P(0) = \frac{2}{\sqrt{3}} \left\langle \frac{T}{\tau_T} \right\rangle_{\Psi}. \tag{27}$$

We note that below we will encounter both situations when P(A) is analytic and when it is not. In the latter situation we will show that $p(S_T(f) = S)$ diverges as $S \to 0$, which can be already inferred from (27).

4. Diffusivity modelled as squared Ornstein–Uhlenbeck process

In this and the following sections we apply the above general theory to several random-diffusivity models. According to our main results (16) and (20) one first needs to evaluate the MGF $\Upsilon(T; \lambda)$ of the integrated diffusivity τ_T for a chosen diffusivity process Ψ_t . To illustrate the quality of the theoretical predictions in the high-frequency limit we also performed numerical simulations using a Python code. The Euler integration scheme is used to compute (3), where Ψ_t is obtained by a numerical integration of

The Euler integration scheme is used to compute (3), where Ψ_t is obtained by a numerical integration of the proper stochastic equation for each case. The PSD is obtained by fast Fourier transform for each trajectory. Starting from the single-trajectory power spectra the random amplitude A is calculated according to (15).

Concretely when Ψ_t in the diffusing-diffusivity model is defined as a stochastic process satisfying some Langevin equation, the distribution of A is determined by (16) and (20) through the MGF $\Upsilon(T; \lambda)$ of the integrated diffusivity τ_T that can be obtained by solving the associated backward Fokker–Planck equation (see [66] for details). Here we consider the common example of squared Ornstein–Uhlenbeck process and related models.

The Ornstein–Uhlenbeck process Y_t defined by the stochastic equation

$$\dot{Y}_t = -\tau_{\star}^{-1} Y_t + \sigma_{\star} \xi_t' \tag{28}$$

is a stationary Gaussian process mean-reverting to zero at a time scale τ_{\star} and driven by standard Gaussian white noise ξ'_t with volatility σ_{\star} . The process $\Psi_t = Y_t^2$ is one of the most common models of diffusing-diffusivity, which satisfies, due to Itô's formula,

$$\dot{\Psi}_t = \tau^{-1}(\bar{\Psi} - \Psi_t) + \sigma\sqrt{2\Psi_t}\xi_t',\tag{29}$$

where $\tau = \tau_{\star}/2$, $\sigma = \sqrt{2}\sigma_{\star}$, and $\bar{\Psi} = \sigma_{\star}^2\tau_{\star}/2 = \sigma^2\tau/2$. This model was extended in [59–61] by considering Ψ_t as the sum of n independent squared Ornstein–Uhlenbeck processes, when (29) still holds with $\bar{\Psi} = n\sigma^2\tau/2$. More generally, setting $\bar{\Psi}$ to be any positive constant, the Langevin equation (29) defines the so-called Feller process [81], also known as square root process or the Cox–Ingersoll–Ross process [82], and related in the Heston model [83]. This process was used to model the diffusing-diffusivity in [63,64], see also the discussion in [61].

The MGF $\Upsilon(T; \lambda)$ for the integrated squared Ornstein–Uhlenbeck process was first computed by Dankel [84] and employed in [59–61]. Its computation for the Feller process in (29) was presented in [63],

$$\Upsilon(T;\lambda) = \left(\frac{4\omega e^{-(\omega-1)T/(2\tau)}}{(\omega+1)^2 - (\omega-1)^2 e^{-\omega T/\tau}}\right)^{\nu},\tag{30}$$

where $\omega=\sqrt{1+4\sigma^2\tau^2\lambda}$ and $\nu=\bar{\Psi}/(\tau\sigma^2)$. In particular, setting $\bar{\Psi}=\sigma^2\tau/2$ (and thus $\nu=1/2$) one retrieves the MGF for the squared Ornstein–Uhlenbeck process. A detailed discussion on the PDF of this model is presented in [59–61,63,64]. Using the explicit formulas for $\left\langle \overline{x_T^2} \right\rangle_{\Psi}$ and $\left\langle \overline{x_T^4} \right\rangle_{\Psi}$ from [61,63] we get from (25) that

$$\gamma = \left[\frac{3}{4} \left(3 + \frac{6\tau}{\nu T} \left(1 - \frac{\tau}{T} (1 - e^{-T/\tau}) \right) \right) - 1 \right]^{1/2}.$$
 (31)

Moreover, as the second moment $\langle \overline{x_T^2} \rangle$ shows a linear trend in time [61,63], no ageing of the PSD occurs, as suggested in (24).

The PDF of A is determined via (20). Since an explicit calculation of this integral is not straightforward we perform a numerical integration. The results are shown in figure 1, in which we observe excellent agreement between the simulations and the theoretical results. The $1/f^2$ scaling is recovered for any value of τ_{\star} . The coefficient of variation γ converges to different values when we change τ_{\star} , according to (31). Note that this result reflects the different degrees of broadness of the PDF of the random amplitude A. In particular for $\tau_{\star} \ll T$ we obtain a result that is very similar to the one of Brownian motion, while for increasing τ_{\star} the PDF of the random amplitude A becomes increasingly broader.

5. Diffusivity modelled as a jump process

We divide the interval (0, T) into N equal subintervals of duration $\delta = T/N$ and suppose that Ψ_t is a jump process on these intervals, of the form

$$\Psi_t = \psi_k \text{ on } t \in ([k-1]\delta, k\delta), \quad k = 1, \dots, N.$$
(32)

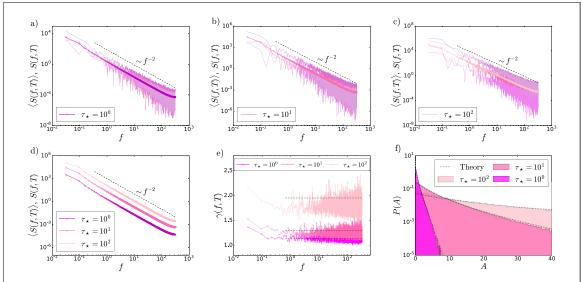


Figure 1. Diffusing-diffusivity defined as the squared Ornstein–Uhlenbeck process, for three different values of τ_{\star} . Other parameters are $T=10^2$ and $\sigma_{\star}=1$. Panels (a)–(c) show a few realisations of the power spectra from individual trajectories and the average value for $\tau_{\star}=10^0$, 10^1 , and 10^2 , respectively. Panel (d) shows a comparison of the mean power spectrum. Panel (e) shows the coefficient of variation, the black dashed lines correspond to the theoretical result in (31). Panel (f) shows the distribution of the random amplitude A, the black dashed lines correspond to (20) with the explicit expression of the MGF from (30).

Furthermore we stipulate that the ψ_k are independent, identically distributed, positive-definite random variables with PDF $\rho(\psi)$. In other words, we take that Ψ_t at each discrete time instant $(k-1)\delta$ attains a new random value, taken from the common distribution, and stays constant and equal to this value up to the next discrete instant $k\delta$. For a given realisation of the process Ψ_t we thus have

$$\tau_T = \int_0^T \mathrm{d}t \Psi_t = \delta \sum_{k=1}^N \psi_k,\tag{33}$$

and hence

$$\Upsilon(T;\lambda) = \left(\int_0^\infty d\psi \rho(\psi) e^{-\lambda \delta \psi}\right)^{T/\delta}.$$
 (34)

Evaluating explicitly the derivatives $\partial_{\lambda} \Upsilon(T; \lambda)$ and $\partial_{\lambda}^2 \Upsilon(T; \lambda)$ at $\lambda = 0$, we get

$$\langle \tau_T \rangle = T \mathbb{E} \{ \psi_k \}, \tag{35}$$

when the first moment $\mathbb{E}\{\psi_k\}$ exists. From this we infer $\left\langle\overline{x_T^2}\right\rangle_{\Psi}$ and thus the respective ageing behaviour. Moreover, the coefficient of variation becomes

$$\gamma = \left[\frac{9}{4} \left(1 - \frac{\delta}{T} + \frac{\delta}{T} \frac{\mathbb{E}\{\psi_k^2\}}{\mathbb{E}\{\psi_k\}^2}\right) - 1\right]^{1/2},\tag{36}$$

when the first two moments $\mathbb{E}\{\psi_k\}$ and $\mathbb{E}\{\psi_k^2\}$ exist.

Modelling the diffusivity as a jump process can be seen as a way to describe the model in section 4 through a different parametrisation. Indeed, we define a time scale, which is given by the duration δ of each step interval, and we then introduce a random variability of the diffusivity from one interval to the next. These diffusivity fluctuations are chosen according to the PDF $\rho(\psi)$. Of course, the main difference comes from the fact that in this model we do not have any correlation between successive diffusivities. In what follows we analyse two examples in detail. In the first one we select a Gamma distribution for $\rho(\psi)$, in analogy with the diffusing-diffusivity model in section 4, where the diffusion coefficient shows a Gamma distribution as well. In the second example we select a Lévy–Smirnov distribution for $\rho(\psi)$. This allows us to model a system in which a high probability of having small values of the diffusivity is combined with the presence of few outliers, which can be related, for instance, to values of the diffusivity at boundaries of the system.

5.1. Example I: Gamma distribution

First, we consider the Gamma distribution,

$$\rho(\psi) = \frac{\psi^{\nu-1}}{\Gamma(\nu)\psi_0^{\nu}} \exp\left(-\psi/\psi_0\right) \tag{37}$$

with the shape parameter $\nu > 0$ and the scale parameter $\psi_0 > 0$. From (34), we deduce

$$\Upsilon(T;\lambda) = (1 + \lambda \delta \psi_0)^{-\nu T/\delta}.$$
(38)

Position-PDF $\Pi(x, t)$

A direct calculation of the PDF for this model can be performed. Starting from (7) and recalling that $\Phi_w = \Upsilon(T; D_0 w^2)$, we get

$$\Pi(x,t) = \mathcal{N}_t \left(\frac{|x|}{2\sqrt{D_0\delta\psi_0}} \right)^{\frac{\nu t}{\delta} - \frac{1}{2}} K_{\frac{1}{2} - \frac{\nu t}{\delta}} \left(\frac{|x|}{\sqrt{D_0\delta\psi_0}} \right),\tag{39}$$

where the normalisation coefficient is

$$\mathcal{N}_{t} = \sqrt{\frac{2}{\pi}} / \left((D_{0} \delta \psi_{0})^{3/4} \Gamma \left(\frac{\nu t}{\delta} \right) \right). \tag{40}$$

With the properties

$$z^{\nu}K_{-\nu}(z) \sim 2^{\nu-1}\Gamma(\nu) - \frac{2^{\nu-3}\Gamma(\nu)}{\nu-1}z^2$$
 (41)

for $|z| \to 0$ and $\nu > 1$, as well as

$$K_{-\nu} \sim \sqrt{\frac{\pi}{2z}} \mathrm{e}^{-z} \tag{42}$$

for $|z| \to \infty$, the asymptotic behaviours of the PDF are given by

$$\mathbf{\Pi}(x,t) \sim \mathcal{N}_t \, 2^{\frac{\nu t}{\delta} - \frac{3}{2}} \Gamma\left(\frac{\nu t}{\delta} - \frac{1}{2}\right) \left[1 - \frac{x^2}{4\left(\frac{\nu t}{\delta} - \frac{3}{2}\right) D_0 \delta \psi_0}\right] \tag{43}$$

for $|x| \to 0$ and $\nu t > 3\delta/2$, as well as

$$\mathbf{\Pi}(x,t) \sim \frac{2}{\sqrt{D_0 \delta \psi_0} \Gamma\left(\frac{\nu t}{\delta}\right)} \left(\frac{|x|}{2\sqrt{D_0 \delta \psi_0}}\right)^{\frac{\nu t}{\delta} - 1} \exp\left(-\frac{|x|}{\sqrt{D_0 \delta \psi_0}}\right) \tag{44}$$

for $|x| \to \infty$.

The functional behaviour of the PDF $\Pi(x,t)$ is shown in figure 2. We see that by changing δ we can observe different shapes of $\Pi(x,t)$. When $\delta=1$ [panels (a) and (c)] the Gaussian approximation (51) already provides a good estimate of the PDF over a wide range. We start observing discrepancies only far out in the tails, for values which can hardly be reached with real data. When $\delta=100$ [panels (b) and (d)], in contrast, the exponential tails are distinct. The behaviours at small and large x are well described by the asymptotic expansions in (43) and (44). Note that the value of δ in here plays a role similar to the correlation time τ_{\star} in the diffusing-diffusivity model defined in section 4. The only difference is that by changing τ_{\star} in the model above we also change the average diffusivity while, in this case, changes in the value of δ do not affect the average diffusivity, which is fixed once we choose the jumps PDF in (37). Amplitude-PDF P(A)

The MGF of the amplitude A of the jump process-diffusivity model is given by

$$\Phi_{\lambda} = \frac{2}{\sqrt{3}} \int_0^{\infty} dp \frac{\exp\left(-4p/3\right) I_0(2p/3)}{\left(1 + p\psi_0 \lambda \delta/T\right)^{\nu T/\delta}},\tag{45}$$

so that

$$P(A) = \frac{2}{\sqrt{3}} \int_0^\infty dz \frac{J_0((1+1/\sqrt{3})\sqrt{2zA})}{(1+z\psi_0\delta/T)^{\nu T/\delta}} J_0((1-1/\sqrt{3})\sqrt{2zA}).$$
 (46)

In particular one has $\mathbb{E}\{\psi_k\} = \nu\Psi_0$ and $\mathbb{E}\{\psi_k^2\} = \Psi_0^2\nu(\nu+1)$, thus from (35) we readily obtain $\left\langle\overline{x_T^2}\right\rangle_{\Psi} \simeq T$, demonstrating that in this process no ageing behaviour is displayed. Moreover, from (36) we get

$$\gamma = \left[\frac{9}{4} \left(1 + \frac{\delta}{\nu T} \right) - 1 \right]^{1/2}. \tag{47}$$

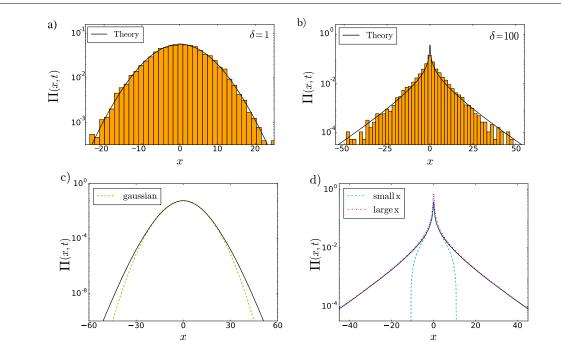


Figure 2. Position-PDF at a fixed time t=50 for diffusivity modelled as a jump process with Gamma distribution ($\psi_0=1$ and $\nu=0.5$). Panels (a) and (c) correspond to $\delta=1$, and panels (b) and (d) to $\delta=100$. Panels (a) and (b) show a comparison between the numerical and the analytic result in (39) (black dashed lines). Panel (c) shows a comparison between the analytic result (39) for $\delta=1$ and its Gaussian approximation (51). Panel (d) compares between the analytical result (39) for $\delta=100$ and its asymptotic behaviours in (43) and (44).

In the limit $\delta \to 0$ and $N \to \infty$, with $\delta N = T$ fixed, we have

$$\Upsilon(T;\lambda) \sim \exp\left(-\nu\psi_0 T\lambda\right).$$
 (48)

Hence,

$$\Phi_{\lambda} = \frac{2}{\sqrt{3}} \int_{0}^{\infty} dp \exp\left(-\left(\frac{4}{3} + \nu \psi_{0} \lambda\right) p\right) I_{0}\left(\frac{2p}{3}\right)$$

$$= \left(1 + 2\nu \psi_{0} \lambda + \frac{4}{3} (\nu \psi_{0} \lambda)^{2}\right)^{-1/2} \tag{49}$$

and

$$P(A) = \frac{2}{\sqrt{3}} \int_0^\infty dz J_0 \left(\left(1 + 1/\sqrt{3} \right) \sqrt{2zA} \right) J_0 \left(\left(1 - 1/\sqrt{3} \right) \sqrt{2zA} \right) e^{-\nu \psi_0 z}$$

$$= \frac{2}{\sqrt{3}\nu \psi_0} \exp\left(-\frac{4A}{3\nu \psi_0} \right) I_0 \left(\frac{2A}{3\nu \psi_0} \right). \tag{50}$$

This means that we have essentially the same behaviour as for standard one-dimensional Brownian motion, however, with renormalised coefficients (compare with the result in [76]), in agreement also with what we obtained for the diffusing-diffusivity model in section 4, when selecting $\tau_{\star} \ll T$. Indeed, if we use (48) and recall that $\Phi_w = \Upsilon(T; D_0 w^2)$, we readily obtain

$$\Pi(x,t) \sim \frac{1}{2\sqrt{\pi\nu\psi_0 D_0 t}} \exp\left(-\frac{x^2}{4\nu\psi_0 D_0 t}\right). \tag{51}$$

In figure 3 we show a direct comparison between the numerical and theoretical results for the Gamma distribution with $\psi_0 = 1$ and $\nu = 0.5$. We observe that the average value of the power spectrum is not affected by the value of δ . Nevertheless, when we plot some sample single-trajectory power spectra we notice a larger amplitude scatter for larger values of δ . This may be clearly seen in the distribution of the random variable A, which is broader for larger values of δ , and consequently in the different limiting values of the coefficient of variation. Thus, the fluctuations are sensitive to different parameters of the distribution (37), while the mean behaviour is not.

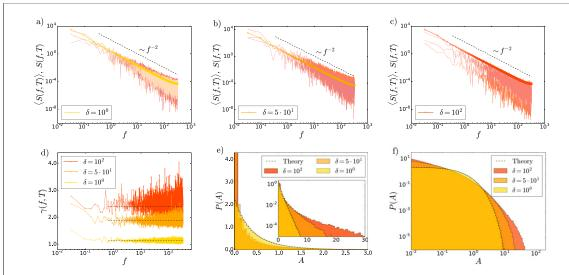


Figure 3. Diffusivity modelled as a jump process with Gamma distribution ($\psi_0 = 1$ and $\nu = 0.5$), for varying δ and with trajectory length $T = 10^2$. Panels (a)–(c) show a few realisations of the power spectra from individual trajectories and the mean value for $\delta = 10^2$, 5×10^1 , and 10^0 , respectively. Panel (d) shows the coefficient of variation for three values of δ —the black dashed lines represent the theoretical result (36). Panels (e) and (f) depict the distribution of the random amplitude A in linear, semi-log (inset) and log–log scale. Here the black dashed line corresponds to the theoretical result (50).

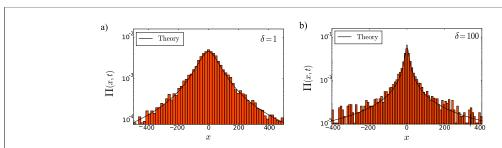


Figure 4. Position-PDF at fixed time t=50 for diffusivity modelled as a jump process with Lévy–Smirnov distribution, $\Psi_0=0.5$, for a) $\delta=1$ and b) $\delta=100$. The black dashed line represents the analytical result (54).

5.2. Example II: Lévy-Smirnov distribution

In our second example we consider the Lévy-Smirnov distribution

$$\rho(\psi) = \sqrt{\frac{\psi_0}{\pi}} \frac{\exp\left(-\psi_0/\psi\right)}{\psi^{3/2}},\tag{52}$$

for which equation (34) yields

$$\Upsilon(T;\lambda) = \exp\left(-2T\sqrt{\psi_0\lambda/\delta}\right).$$
 (53)

Note that in this case $\mathbb{E}\{\psi_k\}$ and $\mathbb{E}\{\psi_k^2\}$ are not defined, such that $\left\langle \overline{x_T^2} \right\rangle_{\Psi}$ does not exist either. This suggests that a clear ageing behaviour cannot be defined and that fluctuations are what dominates the system.

Position-PDF $\Pi(x, t)$

As a consequence, we obtain the following analytical expression for the PDF,

$$\Pi(x,t) = \frac{2t\sqrt{D_0\psi_0/\delta}}{\pi} \frac{1}{4t^2 D_0\psi_0/\delta + x^2},\tag{54}$$

where we recognise the power-law behaviour, that is already built into relation (52). Note that expression (54) represents the Cauchy distribution, whose median grows with time t.

The PDF is shown for two different values of δ in figure 4. We observe that, differently from the case with the Gamma distribution above, we do not see significant changes in the shape of the distribution when varying δ . For both cases, $\delta=1$ and $\delta=100$, the power-law behaviour (54) is readily discernible.

Amplitude-PDF P(A)

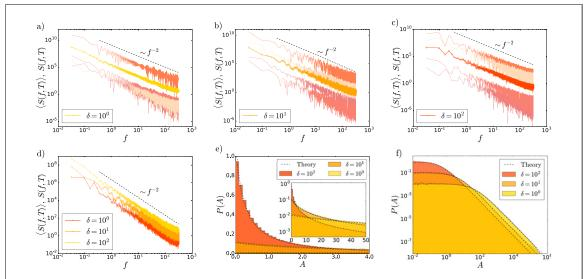


Figure 5. Diffusivity modelled as a jump process with Lévy–Smirnov distribution with $\psi_0=0.5$, for varying δ and with trajectory length $T=10^2$. Panels (a)–(c) show a few realisations of the power spectra from individual trajectories and the mean value for $\delta=10^2$, 10^3 , and 10^3 , respectively. Panel (d) compares the mean values of the power spectrum. Panels (e) and (f) show the distribution of the random amplitude A in linear, semi-log (inset) and log–log scale—the black dashed line corresponds to the analytical result (56).

The MGF for the random amplitude *A* reads

$$\Phi_{\lambda} = \frac{2}{\sqrt{3}} \int_{0}^{\infty} dp \, \exp\left(-\frac{4}{3}p - 2\sqrt{p\psi_0 \lambda T/\delta}\right) I_0\left(\frac{2p}{3}\right)$$
 (55)

and

$$P(A) = \frac{2}{\sqrt{3}} \int_0^\infty dz J_0 \left(\left(1 + 1/\sqrt{3} \right) \sqrt{2zA} \right) J_0 \left(\left(1 - 1/\sqrt{3} \right) \sqrt{2zA} \right) \exp\left(-2\sqrt{z\psi_0 T/\delta} \right)$$

$$= \frac{\delta}{\sqrt{3}\psi_0 T} \frac{1}{(1+\xi)^{3/2}} {}_2F_1 \left(\frac{3}{4}, \frac{5}{4}; 1; \frac{\xi^2}{4(1+\xi)^2} \right), \tag{56}$$

with $\xi = (4A\delta)/(3\psi_0 T)$. Note that in the limit $A \to \infty$, the leading behaviour of P(A) follows

$$P(A) \sim \frac{1}{A^{3/2}}.$$
 (57)

Thus, the PDF P(A) inherits the property of diverging moments from the parental Lévy–Smirnov distribution.

Figure 5 summarises the properties of the PSD for the jump process with Lévy–Smirnov distribution ($\psi_0=0.5$). We observe that, despite the fat-tailed PDF in (54) we still observe the universal $1/f^2$ scaling of the PDF. Concurrently, the PDF of the random amplitude A features the power-law behaviour according to (56). Note that the non-existence of the moments of P(A) generates a pronounced scatter in the amplitude of the average power spectrum.

6. Diffusivity modelled as a functional of Brownian motion

We now focus on the case when Ψ_t is a genuine 'diffusing-diffusivity' in the sense that it is subordinated to Brownian motion B_t starting at the origin at t = 0, with zero mean and covariance function

$$\langle B_t B_{t'} \rangle = 2D_B \min\{t, t'\}. \tag{58}$$

We here choose $\Psi_t = V[B_t]$, where V is some prescribed, positive-definite function. Note that random variables of the form $\int_0^T \mathrm{d}t V[B_t]$ appear across many disciplines, including probability theory, statistical analysis, computer science, mathematical finance and physics. Starting from earlier works [87–92], much effort has been invested in the analysis of the PDF and the corresponding Laplace transforms of these processes. A large body of exact results has been obtained within the last seven decades (see, e.g., [93–98] and further references therein). In the following, we consider three particular examples of $V[B_t]$, for which we can carry out exact calculations and obtain insightful results.

6.1. Example I: $\Psi_t = \Theta(B_t)$

First, we choose the cut-off Brownian motion

$$\Psi_t = \Theta(B_t), \tag{59}$$

where $\Theta(x)$ is the Heaviside theta function. The process x_t exhibits standard diffusive motion, once $B_t > 0$, and pauses, remaining at the position it has reached when B_t goes to negative values. The random variable $\int_0^T \mathrm{d}t \Psi_t$ defines the time spent by a Brownian trajectory, starting at the origin, on the positive real line within the time interval (0, T). The time intervals between any two 'diffusion tours', as well as their duration, are random variables with a broad distribution.

This example is of particular interest as it represents an alternative to other standard models describing waiting times and trapping events. One could think, for instance, of the comb model, where a particle, while performing standard Brownian motion along one direction, gets stuck for a random time in branches perpendicular to the direction of the diffusive motion [99,100].

The MSD of the process x_t , as one can straightforwardly check, is just

$$\left\langle \overline{x_t^2} \right\rangle_{\Psi} = D_0 t, \tag{60}$$

that is, a standard diffusion law in which the diffusion coefficient is reduced by the factor 1/2. This means that no ageing behaviour is observed. For higher order moments one expects, of course, significant departures from the standard diffusive behaviour.

Position-PDF $\Pi(x, t)$

The MGF of the random variable $\tau_T = \int_0^T \mathrm{d}t\Theta(B_t)$, which has a bounded support on (0, T), was first derived by Kac [90], and Erdös and Kac [91]. Rewriting their result in our notation we have

$$\Upsilon(T;\lambda) = \left\langle \exp\left(-\lambda \int_0^T dt \Theta(B_t)\right) \right\rangle_{\Psi}
= e^{-\lambda T/2} I_0\left(\frac{\lambda T}{2}\right).$$
(61)

Note that the inverse Laplace transform of this expression produces the celebrated Lévy arcsine law [101]. With result (61), the desired PDF is given by

$$\Pi(x,t) = \frac{1}{\pi} \int_0^\infty dw \cos(wx) \exp\left(-\frac{D_0 t}{2} w^2\right) I_0\left(\frac{D_0 t}{2} w^2\right)
= \frac{\exp\left(-x^2/(8D_0 t)\right)}{2\sqrt{\pi^3 D_0 t}} K_0\left(\frac{x^2}{8D_0 t}\right).$$
(62)

Recalling that $K_0(z) \sim -\ln(z/2) - \gamma_{\rm EM}$ for $|z| \to 0$, where $\gamma_{\rm EM}$ is the Euler–Mascheroni constant, for small z we have

$$\mathbf{\Pi}(x,t) \sim \frac{-\ln\left(\frac{x^2}{8D_0t}\right) - \gamma_{\rm EM}}{2\sqrt{\pi^3D_0t}}, \quad |x| \to 0.$$
 (63)

For large x we use (42) and obtain the asymptotic behaviour for the PDF,

$$\Pi(x,t) \sim \frac{1}{\pi|x|} \exp\left(-\frac{x^2}{4D_0 t}\right), \quad |x| \to \infty.$$
 (64)

The PDF for this process is shown in figure 6. We see that the central part of the PDF is strongly non-Gaussian, while the tails are Gaussian, in agreement with the asymptotic behaviours (63) and (64). Amplitude-PDF P(A)

Inserting expression (61) into (16) and performing the integration over *z*, we arrive at the following, remarkably compact expression for the MGF,

$$\Phi_{\lambda} = \frac{2\sqrt{2}}{\pi\sqrt{2+3\lambda}} \mathbf{K} \left(\frac{2\lambda}{2+3\lambda} \right) \tag{65}$$

where $\mathbf{K}(x)$ is the complete elliptic integral of the first kind,

$$\mathbf{K}(x) = \int_0^{\pi/2} \frac{\mathrm{d}\phi}{\sqrt{1 - x \sin^2(\phi)}}.$$
 (66)

Note that the high-f asymptotic form in (65) is independent of the observation time T.

V Sposini et al

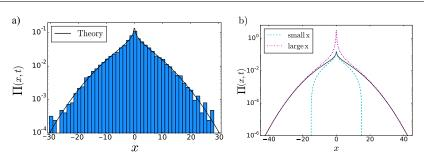


Figure 6. Position-PDF at fixed time t = 50 for diffusivity modelled as Heaviside function of Brownian motion, with $D_B = 1$. Panel (a) compares the numerical results with the analytical expression (62) (black solid line). Panel (b) shows a comparison between the analytical result and its asymptotic behaviours (63) and (64).

To proceed we take advantage of the definition of the complete elliptic integral and perform the inverse Laplace transform of (65). After some formal manipulations this yields the following expression for the

$$P(A) = 2\sqrt{\frac{2}{3\pi^3 A}} \int_0^{\pi/2} \frac{d\phi}{\sqrt{1 - \frac{2}{3}\sin^2(\phi)}} \exp\left(-\frac{2A}{3\left(1 - \frac{2}{3}\sin^2(\phi)\right)}\right).$$
 (67)

Multiplying both sides of the latter equation by A^n and integrating over A from 0 to ∞ , we get the following simple expression for the moments of the random amplitude A of arbitrary orders

$$\mathbb{E}\{A^n\} = \frac{\Gamma\left(n + \frac{1}{2}\right)}{\sqrt{\pi}} \left(\frac{3}{2}\right)^n {}_2F_1\left(-n, \frac{1}{2}; 1; \frac{2}{3}\right). \tag{68}$$

Then, from (25), we readily get the coefficient of variation, $\gamma = \sqrt{19/8}$. Note that the integrals $\int_0^\infty \mathrm{d}\lambda \lambda^n \Upsilon(T;\lambda)$ diverge for any n>0, which means that τ_T does not have negative moments. One therefore expects that P(A) is a non-analytic, diverging function in the limit $A \to 0$. The small-A asymptotic behaviour of P(A) can be deduced directly from (67). Expanding the exponential function in the integral into the Taylor series in powers of A and expressing the emerging generalised elliptic integrals via their representations in terms of the toroidal functions $P_{n-1/2}(\cosh(\eta))$ (see (C.3) in appendix C), we get

$$P(A) = \sqrt{\frac{2}{\sqrt{3}\pi A}} \sum_{n=0}^{\infty} \frac{(-1)^n}{n!} \left(\frac{2}{\sqrt{3}}\right)^n P_{n-1/2} \left(\frac{2}{\sqrt{3}}\right) A^n.$$
 (69)

For the opposite limit $A \to \infty$, we conveniently rewrite equation (56) in the form

$$P(A) = 2\sqrt{\frac{2}{3\pi^{3}A}} \exp\left(-\frac{2A}{3}\right) \int_{0}^{\pi/2} \frac{d\phi}{\sqrt{\left(1 - \frac{2}{3}\sin^{2}(\phi)\right)}} \exp\left(-\frac{2A}{3}\frac{\frac{2}{3}\sin^{2}(\phi)}{1 - \frac{2}{3}\sin^{2}(\phi)}\right)$$

$$= 2\sqrt{\frac{2}{3\pi^{3}A}} \exp\left(-\frac{2A}{3}\right) \sum_{n=0}^{\infty} \left(\int_{0}^{\pi/2} \sin^{2n}(\phi)\right) \left(\frac{2}{3}\right)^{n} L_{n}^{(-1/2)} \left(\frac{2A}{3}\right)$$

$$= \frac{2}{3\pi}\sqrt{\frac{3}{2A}} \exp\left(-\frac{2A}{3}\right) \sum_{n=0}^{\infty} \frac{\Gamma(n+1/2)}{n!} \left(\frac{2}{3}\right)^{n} L_{n}^{(-1/2)} \left(\frac{2A}{3}\right), \tag{70}$$

where $L_n^{(-1/2)}(x)$ are associated Laguerre polynomials. We focus next on the asymptotic behaviour of the function

$$g(u) = u^{-1/2} \sum_{n=0}^{\infty} \frac{\Gamma(n+1/2)}{n!} \left(\frac{2}{3}\right)^n L_n^{(-1/2)}(u)$$
 (71)

in the limit $u \to \infty$. Performing a Laplace transform of g(u) we readily get

$$\mathcal{L}_{s} \{g(u)\} = \int_{0}^{\infty} du \, \exp(-su) \, g(u)$$

$$= \frac{1}{s^{1/2}} \sum_{n=0}^{\infty} \frac{\Gamma^{2}(n+1/2)}{(n!)^{2}} \left(\frac{2(s-1)}{3s}\right)^{n}$$

$$= \frac{2}{s^{1/2}} \mathbf{K} \left(\frac{2(s-1)}{3s}\right), \tag{72}$$

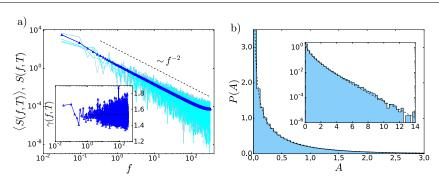


Figure 7. Diffusivity modelled as Heaviside theta function of Brownian motion, with $D_B = 1$ and trajectory length $T = 10^2$. Panel (a) shows the mean power spectrum along with a few realisations of power spectra from individual trajectories. In the inset the coefficient of variation is shown, the black dashed line indicates the theoretical value $\sqrt{19/8} \approx 1.54$. Panel (b) shows the distribution of the random amplitude A. Here the black dashed line corresponds to the numerical evaluation of (67).

where **K** is the complete elliptic integral defined in equation (66). In the limit $s \to 0$ (corresponding to $A \to \infty$),

$$\mathcal{L}_{s}\left\{g(u)\right\} \sim \frac{2}{s^{1/2}} \mathbf{K}\left(-\frac{2}{3s}\right) = 2 \int_{0}^{\pi/2} \frac{\mathrm{d}\phi}{\sqrt{s + \frac{2}{3}\sin^{2}(\phi)}}.$$
 (73)

Inverting the Laplace transform and integrating over ϕ , we find

$$g(u) \sim \frac{\pi}{\sqrt{u}} \exp\left(-\frac{u}{3}\right) I_0\left(\frac{u}{3}\right) \to \sqrt{\frac{3}{2}} \frac{1}{u}.$$
 (74)

Thus, in the limit $A \to \infty$, the leading behaviour of the PDF P(A) yields in the form

$$P(A) \sim \frac{1}{\pi A} \sqrt{\frac{3}{2}} \exp\left(-\frac{2A}{3}\right).$$
 (75)

Figure 7 summarises the numerical results for this case. Again we observe excellent agreement with the theoretical results.

6.2. Example II: $\Psi_t = \exp(-B_t/a)$

As the second example, we link the process Ψ_t to so-called geometric Brownian motion. Random variables of this form have been widely studied in the mathematical finance literature (see, e.g., [93]). Within the latter domain, they emerge very naturally as representation of the solution of the celebrated Black–Scholes equation. Their time-averaged counterpart is related to the so-called asian options [102–104] (see also [105,106]) and also appears in different contexts in the analysis of transport phenomena in disordered media (see, e.g., [107–113]) as well as characterises some features of the melting transition of heteropolymers [114].

In our notation, we set

$$\Psi_t = \exp\left(-\frac{B_t}{a}\right),\tag{76}$$

where a is a parameter of unit length. In this case, x_t exhibits an anomalously strong superdiffusion such that

$$\left\langle \overline{x_t^2} \right\rangle = 2D_0 \int_0^t d\tau \langle \Psi_\tau \rangle_{\Psi} = 2D_0 \int_0^t d\tau \, \exp\left(D_B \tau / a^2\right)$$

$$= \frac{2D_0 a^2}{D_B} \left(\exp\left(D_B t / a^2\right) - 1 \right). \tag{77}$$

Note that when $D_{\rm B}t/a^2 \ll 1$ we have $\left\langle \overline{x_t^2} \right\rangle \sim 2D_0t$. These results for the MSD demonstrate that for this model, in general, we observe ageing behaviour, though the latter may be hidden while analysing very short trajectories.

Position-PDF $\Pi(x, t)$

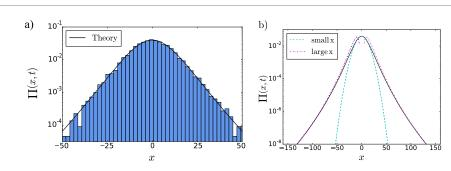


Figure 8. PDF at time t = 50 for diffusivity modelled as geometric Brownian motion, with $D_B = 1$ and a = 10. Panel (a) compares the numerical result and the analytical expression (79) (black solid line). Panel (b) shows a comparison between the analytical result and its asymptotic behaviours (81) and (82).

The Laplace transform of the time-averaged geometric Brownian motion in our notation reads [108–110]

$$\Upsilon(T;\lambda) = \left\langle \exp\left(-\lambda \int_0^T dt \, \exp\left(-\frac{B_t}{a}\right)\right) \right\rangle_{\Psi}
= \frac{2a}{\sqrt{\pi D_B T}} \int_0^\infty dx \, \exp\left(-\frac{a^2 x^2}{D_B T}\right) \cos\left(2a\sqrt{\frac{\lambda}{D_B}} \sinh(x)\right)
= \frac{2}{\pi} \int_0^\infty dx \, \exp\left(-\frac{D_B T}{4a^2} x^2\right) \cosh\left(\frac{\pi x}{2}\right) K_{ix} \left(2a\sqrt{\frac{\lambda}{D_B}}\right),$$
(78)

where K_{ix} is the modified Bessel function of the second kind with purely imaginary index. As a consequence, the PDF is given by

$$\Pi(x,t) = \left(\frac{2}{\pi}\right)^{3/2} \int_0^\infty dz \, \exp\left(-\frac{D_B t}{4a^2} z^2\right) \, \cosh\left(\frac{\pi z}{2}\right) \int_0^\infty dw \, \cos(wx) K_{iz} \left(2a|w|\sqrt{\frac{D_0}{D_B}}\right) \\
= \frac{1}{2\sqrt{\pi b_2 t (b_1^2 + x^2)}} \, \exp\left(-\frac{\arcsin^2(x/b_1)}{4b_2 t}\right), \tag{79}$$

where

$$b_1 = 2a\sqrt{\frac{D_0}{D_B}}, \quad b_2 = \frac{D_B}{4a^2}.$$
 (80)

Recalling that $\operatorname{arcsinh}(z) \sim z$ for $z \to 0$ and $\operatorname{arcsinh}(z) \sim \ln(2z)$ for $z \to \infty$, we express the asymptotic behaviour of the PDF as

$$\Pi(x,t) \sim \frac{1}{2\sqrt{\pi b_2 t (b_1^2 + x^2)}} \exp\left(-\frac{x^2}{4b_2 t b_1^2}\right)$$
(81)

for $|x| \to 0$ and

$$\Pi(x,t) \sim \frac{1}{2\sqrt{\pi b_2 t (b_1^2 + x^2)}} \exp\left(-\frac{\ln^2(2x/b_1)}{4b_2 t}\right)$$
(82)

for $|x| \to \infty$.

The PDF is shown in figure 8. In this case, according to the asymptotic expansions (81) and (82) we observe that the central part of the PDF is approximately Gaussian, while the tails follow a log-normal shape.

Amplitude-PDF P(A)

Evaluating explicitly $\partial_{\lambda} \Upsilon(T; \lambda)$ and $\partial_{\lambda}^2 \Upsilon(T; \lambda)$ at $\lambda = 0$, we get

$$\gamma = \left[\frac{3}{8} \left(3 + e^{D_B T/a^2} \left(2 + e^{D_B T/a^2} \right) \right) - 1 \right]^{1/2}.$$
 (83)

Figure 9 summarises our numerical results, which show excellent agreement with the theoretical prediction.

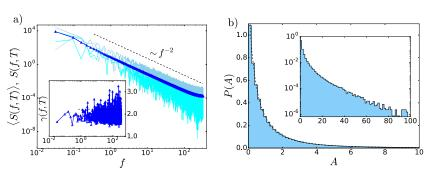


Figure 9. Diffusivity modelled as geometric Brownian motion, with $D_{\rm B}=1$, a=10, and trajectory length $T=10^2$. Panel (a) shows the mean power spectrum and a few realisations of the power spectra from individual trajectories. In the inset the coefficient of variation is shown—the black dashed line corresponds to the theoretical result (83). Panel (b) shows the distribution of the random amplitude A. Here the black dashed line corresponds to the numerical evaluation of (20), by making use of (78) also.

6.3. Example III: $\Psi_t = B_t^2/a^2$

Finally, we consider squared Brownian motion

$$\Psi_t = \frac{B_t^2}{a^2},\tag{84}$$

where a is a parameter of unit length. Note that here the process x_t in (3) is superdffusive, such that its mean-squared displacement obeys

$$\left\langle \overline{x_t^2} \right\rangle_{\Psi} = \frac{2D_0 D_{\rm B}}{a^2} t^2,\tag{85}$$

and thus a pronounced ageing behaviour occurs.

This example, similarly to the diffusing-diffusivity model in section 4, defines the diffusivity as the squared of an auxiliary variable, though in this case the variable follows a Brownian motion instead of the OU process. This choice implies that there is no crossover time, in contrast to the standard diffusing-diffusivity model, and thus we obtain a model which is always non-stationary. In particular, we introduce a larger separation between small and large values of the diffusivity, which may be interpreted as non-linear effects of the heterogeneity. Note that, if we were to define a random duration δ of the intervals, this model could be linked to a correlated CTRW [85,86].

Position-PDF $\Pi(x,t)$

The Laplace transform of the PDF of integrated squared Brownian motion was first calculated in the classical paper by Cameron and Martin [88,89] (see also [90]). In our notation,

$$\Upsilon(T;\lambda) = \left\langle \exp\left(-\frac{\lambda}{a^2} \int_0^T dt B_t^2\right) \right\rangle_{\Psi}
= \frac{1}{\sqrt{\cosh\left(\sqrt{4D_B T^2 \lambda/a^2}\right)}},$$
(86)

and the PDF $\Pi(x, t)$ for this process is given by

$$\Pi(x,t) = \frac{1}{\pi} \int_0^\infty \frac{\mathrm{d}w \, \cos(wx)}{\sqrt{\cosh\left(w\sqrt{4D_\mathrm{B}D_0t^2/a^2}\right)}}$$

$$= \frac{1}{\sqrt{2ct}} \operatorname{sech}\left(\frac{\pi x}{ct}\right) P_{\frac{ix}{ct} - \frac{1}{2}}(0), \tag{87}$$

where $c = 2\sqrt{D_0D_B}/a$ and $P_{\nu}(z)$ is the Legendre function of the first kind. The latter admits the representation

$$P_{ix/ct-1/2}(0) = \sqrt{\pi} \left/ \left[\Gamma \left(\frac{ix}{2ct} + \frac{3}{4} \right) \Gamma \left(-\frac{ix}{2ct} + \frac{3}{4} \right) \right],$$
 (88)

such that

$$\Pi(x,t) = \frac{\sqrt{\pi}}{ct\sqrt{2}} \frac{\operatorname{sech}(\frac{\pi x}{ct})}{\Gamma(\frac{ix}{2ct} + \frac{3}{4})\Gamma(-\frac{ix}{2ct} + \frac{3}{4})}.$$
(89)

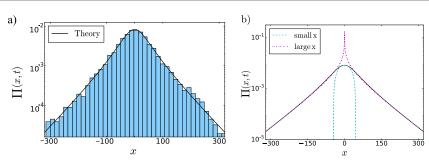


Figure 10. Position-PDF at fixed time t = 50 for diffusivity modelled as squared Brownian motion, with $D_B = 1$ and a = 1. Panel (a) compares between the numerical result and expression (87) (black solid line). Panel (b) shows a comparison between the analytical result and its asymptotic behaviour (92) and the small x behaviour of sech(z) form discussed in the text.

In the limits,

$$\Gamma\left(\frac{ix}{2ct} + \frac{3}{4}\right)\Gamma\left(-\frac{ix}{2ct} + \frac{3}{4}\right) \sim \Gamma\left(\frac{3}{4}\right)^2 \tag{90}$$

for $|x| \to 0$, and

$$\Gamma\left(\frac{ix}{2ct} + \frac{3}{4}\right)\Gamma\left(-\frac{ix}{2ct} + \frac{3}{4}\right) \sim \pi\sqrt{\frac{2|x|}{ct}} \exp\left(-\frac{\pi|x|}{2ct}\right) \tag{91}$$

for $|x| \to \infty$. As a consequence, the behaviour of the PDF for small x is approximately Gaussian, $\simeq \exp(-\text{const.}x^2)$, where const. is a constant that can be expressed via the polylogarithm function. Conversely,

$$\Pi(x,t) \sim \frac{1}{\pi ct|x|} \exp\left(-\frac{\pi|x|}{2ct}\right)$$
 (92)

for $|x| \to \infty$. The shape of the PDF is shown in figure 10. We clearly observe that the central part is approximately Gaussian while the tails have an exponential trend, as expressed explicitly by the asymptote (92).

Amplitude-PDF P(A)

Using (86) we then find that the MGF of the random amplitude *A* and the corresponding PDF are given by the integrals

$$\Phi_{\lambda}(A) = \frac{2}{\sqrt{3}} \int_0^\infty dp \frac{\exp(-4p/3) I_0(2p/3)}{\sqrt{\cosh(\sqrt{4D_B T \lambda p/a^2})}}$$
(93)

and

$$P(A) = \frac{2}{\sqrt{3}} \int_0^\infty dz \frac{J_0 \left((1 + 1/\sqrt{3})\sqrt{2Az} \right)}{\sqrt{\cosh\left(\sqrt{4D_B Tz/a^2}\right)}} J_0 \left((1 - 1/\sqrt{3})\sqrt{2Az} \right). \tag{94}$$

The series representation of P(A) in (94) can be found directly by taking advantage of expansion (C.2) in appendix C and our result (56), to yield

$$P(A) = \frac{1}{2\sqrt{6\pi}} \frac{a^2}{D_B T} \sum_{n=0}^{\infty} \frac{(-1)^n \Gamma(n+1/2)}{(n+1/4)^2 n! (1+\xi_n)^{3/2}} {}_{2}F_1\left(\frac{3}{4}, \frac{5}{4}; 1; \frac{\xi_n^2}{4(1+\xi_n)^2}\right)$$
(95)

with

$$\xi_n = \frac{a^2 A}{3(n+1/4)^2 D_{\rm B} T}. (96)$$

Note that the integrals

$$\int_0^\infty \mathrm{d}\lambda \lambda^n \Upsilon(T;\lambda) \tag{97}$$

exist for any n > 0 and, hence, all negative moments of $\int_0^T \mathrm{d}t B_t^2$ exist, as well. As a consequence, P(A) is an analytic function of A. We immediately obtain the coefficient of variation from (25) as $\gamma = \sqrt{17}/2$. Figure 11 displays numerical results for which we observe excellent agreement with the theoretical expressions.

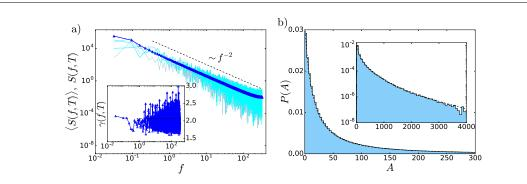


Figure 11. Diffusivity modelled as squared Brownian motion, with $D_B = 1$, a = 1, and trajectory length $T = 10^2$. Panel (a) shows the mean power spectrum along with a few realisations of power spectra from individual trajectories. In the inset the coefficient of variation is displayed—the black dashed line indicates the theoretical value $\sqrt{17}/2 \approx 2.06$. Panel (b) shows the distribution of the random amplitude A. Here the black dashed line corresponds to the numerical evaluation of (94).

Table 1. Collection of the main results for the different random-diffusivity models with respective equation numbers. Next to the definitions of the models we refer to the MGF of the integrated diffusivity τ_T , the coefficient of variation γ , which can play the role of an indicator for each model, and the ageing behaviour.

Random-diffusivity model		MGF of τ_T	γ	Ageing
$\Psi_t = Y_t^2, Y_t = ext{OU process}$ $\Psi_t = \psi_k$ $\Psi_t = V[B_t]$	$ ho(\psi)$ gamma distr. $ ho(\psi)$ Lévy–Smirnov distr. $V[Z] = \theta(Z)$ $V[Z] = \exp(-Z)$ $V[Z] = Z^2$	equation (30) equation (38) equation (53) equation (61) equation (78) equation (86)	equation (31) equation (47) not defined $\sqrt{19/8}$ equation (83) $\sqrt{17/2}$	× × not defined × ✓

7. Conclusions

Quite typically stochastic time series are evaluated in terms of the ensemble averaged MSD $\left\langle \overline{x_t^2} \right\rangle_{\Psi}$. It has the advantage that fluctuations are reduced due to the averaging over many individual trajectories. However, this is not always possible. Namely, for the by-now routine results from single particle tracking experiments typically rather few, finite time series are obtained. These are then evaluated in terms of the time-averaged MSD. While this quantity may also be averaged over the available individual trajectories, it is increasingly realised that the amplitude fluctuations between individual trajectories in fact harbours important quantitative information characteristic for a given stochastic process [14,15,115–117].

Similar to the consideration of time averaged MSDs for trajectories of finite measurement time T, we here analysed the single-trajectory PSD of stochastic trajectories characterised by random diffusivities. Following our previous work on standard Brownian motion [76], as well as fractional [77] and scaled Brownian motion [78], we here investigated the detailed behaviour of single-trajectory PSDs of a broad class of diffusing-diffusivity models. These have recently gained considerable attention as simple models for diffusion processes in heterogeneous media. We described a general procedure to obtain the position PDF $\Pi(x,t)$ for all such models. The main ingredient in the calculation is the MGF of the integrated diffusivity, showing explicitly that different choices of the underlying diffusivity Ψ_t lead to distinctly different emerging behaviours, as summarised in table 1.

We started our discussion from the by-now well-established and widely studied model of 'diffusing-diffusivity', namely the case when Ψ_t is chosen as the squared of the Ornstein–Uhlenbeck process. We then discussed the second case, in which Ψ_t is defined as a jump process. The properties of this model depend strongly on the exact distribution chosen for the increment variables. We considered two examples, a Gamma distribution and a Lévy–Smirnov distribution. Finally, three cases in which the diffusivity is modelled as a functional of Brownian motion were discussed.

The main result of this work is that, regardless of the different properties of all these diffusing-diffusivity models we obtained a universal high-f asymptote of the PSD. This behaviour is characterised by a $1/f^2$ scaling, in analogy to Brownian motion [76] and scaled Brownian motion [78]. A first way to discriminate among models lies in the study of the ageing behaviour of the PSD, as already discussed in [78]. Indeed, we showed that the dependence of the PSD on the trajectory length T appears only for those random-diffusivity models that are characterised by an anomalous scaling of the MSD. We also showed that

differences from one model to another appear in higher order moments. In particular, we obtained exact expressions for the coefficient of variation in all cases, proving that the latter can be a good indicator of the specific model (see table 1).

Finally, we established that the PDF of the random amplitude A carries most of the meaningful information. Namely, the coefficient of variation may be directly calculated from its moments. Moreover, its MGF is tightly related to that of the integrated diffusivity, thus reflecting the particular properties of the process Ψ_t . As we showed before [76,77], the distribution P(A) can even be evaluated meaningfully from experimental data of fairly short trajectories. In its useful role in data analysis the single-trajectory PSD approach thus complements other methods such as the time-averaged MSD and its amplitude variation [14,115,118–124], ageing analyses [77,115], or, in the context of non-Gaussian diffusion, the codifference methods [125].

The role of distinguishing different physical processes from measured single trajectory data therefore heavily lies on the amplitude fluctuations and the coefficient of variation encoded in them. This improved understanding of the single-trajectory PSD should therefore replace a common claim in many textbooks according to which the $1/f^2$ -dependence of the spectrum was a fingerprint of Brownian motion. In line to previous works [76–78], in which we already alerted that this may be a deceptive concept, we have shown here that a wide range of random-diffusivity models with distinctly different behaviour and showing anomalous diffusion, exhibit precisely the $1/f^2$ -dependence. Therefore, any experimental observation of the spectral density varying as $1/f^2$ alone cannot be taken as proof of standard Brownian motion. One necessarily needs to consider the ageing behaviour of the spectral density, as in the case of superdiffusive fractional Brownian motion or scaled Brownian motion, evaluate the coefficient of variation of the spectral density, or determine the functional form of the PDF P(A) of the amplitude fluctuations.

In light of this the relevance of the presented results is twofold. First, they provide new and useful insights into the increasingly popular class of stochastic processes with random diffusivity used in the description of Fickian yet non-Gaussian diffusion in heterogeneous systems. Second, the results continue our ongoing analysis based on the single-trajectory PSD for different classes of stochastic processes, showing in particular the persistence of the $1/f^2$ -scaling of the PSD, which appears to be robust—as long as we do not introduce correlations in the driving noise of the system, as studied in [77].

We note that if we redefine \dot{x}_t in the Langevin equation (3) as \dot{S}_t/S_t , we recover the seminal Black–Scholes (or Black–Scholes–Merton) equation for an asset price S_t with zero-constant trend and stochastic volatility $\sqrt{D_0\Psi_t}$ used in financial market models [126–128]. The relevance of diffusing-diffusivity approaches to economic and financial modelling was also discussed for the case of the squared Ornstein–Uhlenbeck process [61]. Namely, the resulting stochastic equation for $D_0\Psi_t$ in this case is nothing else than the Heston model [83], a special class of the Cox–Ingersson–Ross model [82,129], and as such specifies the time evolution of the stochastic volatility of a given asset [63,83,130]. We note in this context that diffusing-diffusivity models are intimately related to random-coefficient autoregressive processes used in financial market analysis [131].

We finally note that realisation-to-realisation fluctuations of a stochastic process also turn out to be relevant in many scenarios of first-passage time statistics [132,133]. These fluctuations are connected to the typically broad ('defocused') PDFs of first-passage times even in simple geometries and the related feature of geometry-control [134–136]. It will be interesting to extend the existing first-passage time analyses of diffusing-diffusivity models [64,68] to the different processes studied herein, and to more complex geometries. In particular, given that for fractional Brownian motion the first-passage time distributions and the return-intervals distribution (the times between consecutive crossings of the diffusion process through a given level) have power-law exponents that are directly related to the scaling exponent of the power spectrum [137,138], one might speculate whether the corresponding distributions here are universal. However, the universal spectral behaviour predicted in this paper for a variety of random-diffusing models does not necessarily imply that the first-passage time properties will be the same for all the models. In fact, we expect that the first-passage time densities will exhibit different behaviours for the various models, to the same extent as the position PDFs unveiled here are significantly different from each other. The detailed analysis of the first-passage time properties of the new random-diffusivity models studied here constitutes one of the main directions of our future research.

Acknowledgments

VS is supported by the Basque Government through the BERC 2018-2021 program and by the Spanish Ministry of Economy and Competitiveness MINECO through BCAM Severo Ochoa accreditation SEV-2017-0718. FS acknowledges Padova University for support within grant PRD-BIRD191017. RM

acknowledges Deutsche Forschungsgemeinschaft (DFG) for support within grant ME 1535/7-1, as well as the Foundation for Polish Science (Fundacja na rzecz Nauki Polskiej, FNP) for an Alexander von Humboldt Polish Honorary Research Scholarship. We acknowledge the support of the Deutsche Forschungsgemeinschaft (German Research Foundation) and the Open Access Publication Fund of Potsdam University.

Appendix A. Derivation of the moment-generating function of the power spectral density

It is convenient to rewrite formally the definition of the PSD in (8) in the form

$$S_T(f) = \frac{1}{T} \left(\int_0^T \mathrm{d}t \, \cos(ft) x_t \right)^2 + \frac{1}{T} \left(\int_0^T \mathrm{d}t \, \sin(ft) x_t \right)^2. \tag{A.1}$$

Our first step then consists in a standard linearisation of the expression in the exponential in (9). Taking advantage of the integral identity

$$\exp\left(-b^2/(4c)\right) = \sqrt{\frac{c}{\pi}} \int_{-\infty}^{\infty} dz \, \exp(-cz^2 + ibz) \tag{A.2}$$

for c > 0, we formally recast (9) into the form

$$\phi_{\lambda} = \frac{1}{4\pi\lambda} \int_{-\infty}^{\infty} dz_1 \int_{-\infty}^{\infty} dz_2 \exp\left(-\frac{z_1^2 + z_2^2}{4\lambda}\right) \left\langle \overline{\exp\left(i\int_0^T dt Q_t x_t\right)} \right\rangle_{\Psi}, \tag{A.3}$$

where Q_t is defined in (11). Now, the averaging over thermal noise realisations can be performed straightforwardly, yielding

$$\overline{\exp\left(i\int_0^T dt Q_t x_t\right)} = \overline{\exp\left(i\sqrt{2D_0}\int_0^T dt \sqrt{\Psi_t} \xi_t \int_t^T d\tau Q_\tau\right)}$$

$$= \exp\left(-D_0 \int_0^T dt \Psi_t \left(\int_t^T d\tau Q_\tau\right)^2\right), \tag{A.4}$$

where we integrated by parts and used (3). Combining (A.3) and (A.4) we arrive at our general result (10). The derivation of our main result (13) takes advantage of the explicit form of Q in (11) and the following calculation,

$$\int_{0}^{T} dt \Psi_{t} \left(\int_{t}^{T} d\tau Q_{\tau} \right)^{2} = \frac{z_{1}^{2}}{f^{2}T} \int_{0}^{T} dt \Psi_{t} \left(\sin(fT) - \sin(ft) \right)^{2} + \frac{z_{2}^{2}}{f^{2}T} \int_{0}^{T} dt \Psi_{t} \left(\cos(ft) - \cos(fT) \right)^{2} + \frac{2z_{1}z_{2}}{f^{2}T} \int_{0}^{T} dt \Psi_{t} \left(\sin(fT) - \sin(ft) \right) \left(\cos(ft) - \cos(fT) \right). \tag{A.5}$$

Inserting the latter expression into (10) and performing the integrations over z_1 and z_2 we find the expression in (13) with $L_f(t_1, t_2)$ explicitly defined by

$$L_{f}(t_{1}, t_{2}) = \frac{1}{2} \cos(2ft_{2}) - \frac{1}{2} \cos(2ft_{1}) - \frac{1}{2} \cos(f(T - t_{1})) - \frac{1}{2} \cos(f(T - t_{2})) - \frac{1}{4} \cos(2f(T - t_{1}))$$

$$- \frac{1}{2} \cos(2f(T - t_{2})) + \frac{1}{4} \cos(f(3T - t_{2})) - \frac{1}{4} \cos(f(3T - t_{1})) + \frac{3}{4} \cos(f(T + t_{1})) - \frac{3}{4} \cos(f(T + t_{2}))$$

$$- \frac{1}{2} \cos(f(t_{1} - t_{2})) - \frac{1}{4} \cos(2f(t_{1} - t_{2})) + \frac{1}{4} \cos(f(T - 2t_{1} - t_{2})) - \frac{1}{4} \cos(f(T - t_{1} - 2t_{2}))$$

$$+ \frac{1}{2} \cos(f(T + t_{1} - 2t_{2})) + \frac{1}{2} \cos(f(T - 2t_{1} + t_{2})) + \frac{1}{4} \cos(f(T + 2t_{1} - t_{2}))$$

$$- \frac{1}{4} \cos(f(T - t_{1} + 2t_{2})) + \frac{1}{2} \cos(f(2T - t_{1} - t_{2})) - \frac{1}{2} \cos(f(2T + t_{1} - t_{2}))$$

$$+ \frac{1}{2} \cos(f(2T - t_{1} + t_{2})). \tag{A.6}$$

Appendix B. High-f behaviour of the Riemann-integrable diffusivities

For Riemann-integrable functions, according to the Riemann-Lebesgue lemma we have

$$\lim_{f \to \infty} \int_0^T \mathrm{d}t \Psi_t \cos(f(T - t)) = 0 \tag{B.1}$$

with probability 1 (however, nothing can be said about how fast zero is approached in the general case). Once (B.1) holds, one finds that for $L_f(t_1, t_2)$ defined in (A.6),

$$\lim_{f \to \infty} \int_0^T \mathrm{d}t_1 \Psi_{t_1} \int_0^T \mathrm{d}t_2 \Psi_{t_2} L_f(t_1, t_2) = 0. \tag{B.2}$$

Appendix C. Useful formulae

Our expression for the PDF P(A) in (26) and (27) rely on the following series expansion of the product of two Bessel functions,

$$J_{0}\left(\left(1+\frac{1}{\sqrt{3}}\right)\sqrt{2zA}\right)J_{0}\left(\left(1-\frac{1}{\sqrt{3}}\right)\sqrt{2zA}\right) = \sum_{n=0}^{\infty} \frac{(-1)^{n}}{(n!)^{2}} \left(\frac{\sqrt{3}+1}{\sqrt{6}}\right)^{2n} {}_{2}F_{1}\left(-n,-n;1;\frac{1-\sqrt{3}/2}{1+\sqrt{3}/2}\right)(zA)^{n}. \tag{C.1}$$

The form of the PDF in (95) stems from the expansion

$$\frac{1}{\sqrt{\cosh\left(\sqrt{4D_{\rm B}Tz/a^2}\right)}} = \sqrt{2}\sum_{n=0}^{\infty} {\binom{-1/2}{n}} \exp\left(-2\sqrt{\frac{D_{\rm B}Tz}{a^2}}\left(2n + \frac{1}{2}\right)\right). \tag{C.2}$$

The result in (69) involves toroidal functions defined by

$$P_{n-1/2}\left(\cosh(\eta)\right) = \frac{2}{\pi} e^{-(n+1/2)\eta} \int_0^{\pi/2} \frac{\mathrm{d}\phi}{\left(1 - 2e^{-\eta}\sinh(\eta)\sin^2(\phi)\right)^{n+1/2}}.$$
 (C.3)

Setting $\exp(-\eta)\sinh(\eta) = 1/3$, i.e., $\eta = \ln(\sqrt{3})$, we obtain expression (69).

ORCID iDs

Vittoria Sposini https://orcid.org/0000-0003-0915-4746

Denis S Grebenkov https://orcid.org/0000-0002-6273-9164

Ralf Metzler https://orcid.org/0000-0002-6013-7020

Gleb Oshanin https://orcid.org/0000-0001-8467-3226

References

- [1] Brown R 1828 A brief account of microscopical observations made in the months of june, july and august 1827, on the particles contained in the pollen of plants; and on the general existence of active molecules in organic and inorganic bodies *Philos. Mag.* 4
- [2] Fick A 1855 Über Diffusion (On diffusion) Ann. Phys. 170 59
- [3] Einstein A 1905 Über die von der molekularkinetischen Theorie der Wärme geforderte Bewegung von in ruhenden Flüssigkeiten suspendierten Teilchen (On the motion of small particles suspended in liquids at rest required by the molecular-kinetic theory of heat) Ann. Phys. 322 549
- [4] von Smoluchowski M 1906 Zur kinetischen Theorie der Brownschen molekularbewegung und der Suspensionen (On the kinetic theory of Brownian molecular motion and suspensions) *Ann. Phys.* 21 756
- [5] Sutherland W 1905 A dynamical theory of diffusion for non-electrolytes and the molecular mass of albumin Philos. Mag. 9 781
- [6] Pearson K 1905 The problem of the random walk *Nature* 72 294
- [7] Langevin P 1908 On the theory of Brownian motion C. R. Acad. Sci. Paris 146 530
- [8] Höfling F and Franosch T 2013 Anomalous transport in the crowded world of biological cells Rep. Prog. Phys. 76 046602
- [9] Nørregaard K, Metzler R, Ritter C M, Berg-Sørensen K and Oddershede L B 2017 Manipulation and motion of organelles and single molecules in living cells *Chem. Rev.* 117 4342
- [10] Xie X S, Choi P J, Li G-W, Lee N K and Lia G 2008 Single-molecule approach to molecular biology in living bacterial cells *Annu. Rev. Biophys.* 37 417
- [11] Bräuchle C, Lamb D C and Michaelis J 2012 Single Particle Tracking and Single Molecule Energy Transfer (New York: Wiley)
- [12] Javanainen M, Martinez-Seara H, Metzler R and Vattulainen I 2017 Diffusion of integral membrane proteins in protein-rich membranes J. Phys. Chem. Lett. 8 4308

- [13] Hu X, Hong L, Smith M D, Neusius T, Cheng X and Smith J C 2016 The dynamics of single protein molecules is non-equilibrium and self-similar over thirteen decades in time Nat. Phys. 12 171
- [14] Barkai E, Garini Y and Metzler R 2012 Strange kinetics of single molecules in living cells Phys. Today 65 29
- [15] Krapf D and Metzler R 2019 Strange interfacial molecular dynamics Phys. Today 72 48
- [16] Metzler R 2019 Brownian motion and beyond: first-passage, power spectrum, non-Gaussianity, and anomalous diffusion J. Stat. Mech.: Theor. Exp. 2019 114003
- [17] Klafter J, Shlesinger M F and Zumofen G 1996 Beyond Brownian Motion Phys. Today 49 33
- [18] Shlesinger M, Zaslavsky G and Klafter J 1993 Strange kinetics Nature 363 31
- [19] Scher H, Shlesinger M F and Bendler J T 1991 Time-scale invariance in transport and relaxation Phys. Today 44 26
- [20] Saxton M J and Jacobsen K 1997 Single-particle tracking: applications to membrane dynamics Annu. Rev. Biophys. Biomol. Struct. 26 373
- [21] Golding I and Cox E C 2006 Physical nature of bacterial cytoplasm Phys. Rev. Lett. 96 098102
- [22] Weber S C, Spakowitz A J and Theriot J A 2010 Bacterial chromosomal loci move subdiffusively through a viscoelastic cytoplasm Phys. Rev. Lett. 104 238102
- [23] Burnecki K, Kepten E, Janczura J, Bronshtein I, Garini Y and Weron A 2012 Universal algorithm for identification of fractional Brownian motion. A case of telomere subdiffusion *Biophys. J.* 103 1839
- [24] Bronstein I, Israel Y and Garini Y 2009 Transient anomalous diffusion of telomeres in the nucleus of mammalian cells Phys. Rev. Lett. 103 018102
- [25] Jeon J-H, Tejedor V, Burov S, Barkai E, Selhuber-Unkel C, Berg-Sørensen K, Oddershede L and Metzler R 2011 In vivo anomalous diffusion and weak ergodicity breaking of lipid granules Phys. Rev. Lett. 106 048103
- [26] Bertseva E, Grebenkov D S, Schmidhauser P, Gribkova S, Jeney S and Forro L 2012 Optical trapping microrheology in cultured human cells Eur. Phys. J. E 35 63
- [27] Weigel A V, Simon B, Tamkun M M and Krapf D 2011 Ergodic and nonergodic processes coexist in the plasma membrane as observed by single-molecule tracking Proc. Natl. Acad. Sci. 108 6438
- [28] Manzo C, Torreno-Pina J A, Massignan P, Lapeyre G J Jr, Lewenstein M and Garcia Parajo M F 2015 Weak ergodicity breaking of receptor motion in living cells stemming from random diffusivity Phys. Rev. X 5 011021
- [29] Szymanski J and Weiss M 2009 Elucidating the origin of anomalous diffusion in crowded fluids Phys. Rev. Lett. 103 038102
- [30] Jeon J-H, Leijnse N, Oddershede L B and Metzler R 2013 Anomalous diffusion and power-law relaxation in wormlike micellar solution New J. Phys. 15 045011
- [31] Di Rienzo C, Piazza V, Gratton E, Beltram F and Cardarelli F 2014 Probing short-range protein Brownian motion in the cytoplasm of living cells *Nat. Commun.* 5 5891
- [32] Chen K, Wang B and Granick S 2015 Memoryless self-reinforcing directionality in endosomal active transport within living cells Nat. Mater. 14 589
- [33] Robert D, Nguyen T H, Gallet F and Wilhelm C 2010 *In vivo* determination of fluctuating forces during endosome trafficking using a combination of active and passive microrheology *PLoS One* 4 e10046
- [34] Caspi A, Granek R and Elbaum M 2000 Enhanced diffusion in active intracellular transport Phys. Rev. Lett. 85 5655
- [35] Song M S, Moon H C, Jeon J-H and Park H Y 2018 Neuronal messenger ribonucleoprotein transport follows an aging Lévy walk Nat. Commun. 9 344
- [36] Reverey J F, Jeon J-H, Bao H, Leippe M, Metzler R and Selhuber-Unkel C 2015 Superdiffusion dominates intracellular particle motion in the supercrowded space of pathogenic Acanthamoeba castellanii Sci. Rep. 5 11690
- [37] Wang B, Kuo J, Bae S C and Granick S 2012 When Brownian diffusion is not Gaussian Nat. Mater. 11 481
- [38] Wang B, Anthony S M, Bae S C and Granick S 2009 Anomalous yet Brownian Proc. Natl. Acad. Sci. 106 15160
- [39] Guan J, Wang B and Granick S 2014 Single-molecule observation of long jumps in polymer adsorption ACS Nano 8 3331
- [40] He K, Khorasani F B, Retterer S T, Tjomasn D K, Conrad J C and Krishnamoorti R 2013 Diffusive dynamics of nanoparticles in arrays of nanoposts ACS Nano 7 5122
- [41] Xue C, Zheng X, Chen K, Tian Y and Hu G 2016 Probing non-Gaussianity in confined diffusion of nanoparticles J. Phys. Chem. Lett. 7 514
- [42] Wang D, Hu R, Skaug M J and Schwartz D 2015 Temporally anticorrelated motion of nanoparticles at a liquid interface *J. Phys. Chem. Lett.* 6 54
- [43] Dutta S and Chakrabarti J 2016 Anomalous dynamical responses in a driven system Europhys. Lett. 116 38001
- [44] Leptos K C, Guasto J S, Gollub J P, Pesci A I and Goldstein R E 2009 Dynamics of enhanced tracer diffusion in suspensions of swimming eukaryotic microorganisms Phys. Rev. Lett. 103 198103
- [45] Hapca S, Crawford J W and Young I M 2009 Anomalous diffusion of heterogeneous populations characterized by normal diffusion at the individual level J. R. Soc. Interface 6 111
- [46] Witzel P, Götz M, Lanoiselée Y, Franosch T, Grebenkov D S and Heinrich D 2019 Heterogeneities shape passive intracellular transport Biophys. J. 117 203
- [47] Cherstvy A G, Nagel O, Beta C and Metzler R 2018 Non-Gaussianity, population heterogeneity, and transient superdiffusion in the spreading dynamics of amoeboid cells *Phys. Chem. Chem. Phys.* 20 23034
- [48] Jeon J-H, Javanainen M, Martinez-Seara H, Metzler R and Vattulainen I 2016 Protein crowding in lipid bilayers gives rise to non-Gaussian anomalous lateral diffusion of phospholipids and proteins *Phys. Rev.* X 6 021006
- [49] Beck C and Cohen E G D 2003 Superstatistics Phys. A 332 267
- [50] Beck C 2007 Statistics of three-dimensional Lagrangian turbulence *Phys. Rev. Lett.* **98** 064502
- [51] Beck C 2006 Stretched exponentials from superstatistics *Phys.* A 365 96
- [52] van der Straeten E and Beck C 2009 Superstatistical fluctuations in time series: applications to share-price dynamics and turbulence Phys. Rev. E 80 036108
- [53] Metzler R 2020 Superstatistics and non-Gaussian diffusion Eur. Phys. J. Spec. Top. 229 711–28
- [54] Baldovin F, Orlandini E and Seno F 2019 Polymerization induces non-Gaussian diffusion Front. Phys. 7 124
- [55] Mura A, Taqqu M S and Mainardi F 2008 Non-Markovian diffusion equations and processes: analysis and simulations Phys. A 387 5033
- [56] Mura A and Pagnini G 2008 Characterizations and simulations of a class of stochastic processes to model anomalous diffusion J. Phys. A 41 285003
- [57] Molina-García D, Minh Pham T, Paradisi P, Manzo C and Pagnini G 2016 Fractional kinetics emerging from ergodicity breaking in random media Phys. Rev. E 94 052147

[58] Chubynsky M V and Slater G W 2014 Diffusing diffusivity: a model for anomalous, yet Brownian, diffusion Phys. Rev. Lett. 113 098302

- [59] Jain R and Sebastian K L 2016 Diffusion in a crowded, rearranging environment J. Phys. Chem. B 120 3988
- [60] Jain R and Sebastian K L 2016 Diffusing diffusivity: survival in a crowded rearranging and bounded domain J. Phys. Chem. B 120 9215
- [61] Chechkin A V, Seno F, Metzler R and Sokolov I M 2017 Brownian yet non-Gaussian diffusion: from superstatistics to subordination of diffusing diffusivities Phys. Rev. X 7 021002
- [62] Tyagi N and Cherayil B J 2017 Non-Gaussian Brownian diffusion in dynamically disordered thermal environments J. Phys. Chem. B 121 7204
- [63] Lanoiselée Y and Grebenkov D S 2018 A model of non-Gaussian diffusion in heterogeneous media J. Phys. A. 51 145602
- [64] Lanoiselée Y, Moutal N and Grebenkov D S 2018 Diffusion-limited reactions in dynamic heterogeneous media Nat. Commun. 9 4398
- [65] Sposini V, Chechkin A V, Seno F, Pagnini G and Metzler R 2018 Random diffusivity from stochastic equations: comparison of two models for Brownian yet non-Gaussian diffusion New J. Phys. 20 043044
- [66] Grebenkov D S 2019 A unifying approach to first-passage time distributions in diffusing diffusivity and switching diffusion models J. Phys. A 52 174001
- [67] Lanoiselée Y and Grebenkov D S 2019 Non-Gaussian diffusion of mixed origins J. Phys. A 52 304001
- [68] Sposini V, Chechkin A V and Metzler R 2019 First passage statistics for diffusing diffusivity J. Phys. A 52 04LT01
- [69] Hidalgo-Soria M and Barkai E 2019 The Hitchhiker model for Laplace diffusion processes in the cell environment arXiv:1909.07189
- [70] Chakraborty I and Roichman Y 2019 Two coupled mechanisms produce Fickian, yet non-Gaussian diffusion in heterogeneous media arXiv:1909.11364
- [71] Shephard N 2010 Stochastic volatility models *Macroeconometrics and Time Series Analysis*. The New Palgrave Economics Collection ed S N Durlauf and L E Blume (London: Palgrave Macmillan)
- [72] Barndorff-Nielsen O and Shephard N 2001 Non-Gaussian OU based models and some of their uses in financial economics *J. R. Stat. Soc.* B **63** 167–241
- [73] Sadegh S, Barkai E and Krapf D 2014 1/f noise for intermittent quantum dots exhibits non-stationarity and critical exponents New J. Phys. 16 113054
- [74] Leibovich N, Dechant A, Lutz E and Barkai E 2016 Aging Wiener–Khinchin theorem and critical exponents of 1/f noise Phys. Rev. E 94 052130
- [75] Leibovich N and Barkai E 2017 Conditional $1/f^{\alpha}$ noise: from single molecules to macroscopic measurement *Phys. Rev.* E 96 032132
- [76] Krapf D, Marinari E, Metzler R, Oshanin G, Xu X and Squarcini A 2018 Power spectral density of a single Brownian trajectory: what one can and cannot learn from it New I. Phys. 20 023029
- [77] Krapf D et al 2019 Spectral content of a single non-brownian trajectory Phys. Rev. X 9 011019
- [78] Sposini V, Metzler R and Oshanin G 2019 Single-trajectory spectral analysis of scaled Brownian motion New J. Phys. 21 073043
- [79] Lim S C and Muniandy S V 2002 Self-similar Gaussian processes for modeling anomalous diffusion Phys. Rev. E 66 021114
- [80] Jeon J-H, Chechkin A V and Metzler R 2014 Scaled Brownian motion: a paradoxical process with a time dependent diffusivity for the description of anomalous diffusion Phys. Chem. Chem. Phys. 16 15811
- [81] Feller W 1951 Two singular diffusion problems Ann. Math. 54 173
- [82] Cox J C, Ingersoll J E and Ross S A 1985 A theory of the term structure of interest rates Econometrica 53 385
- [83] Heston S L 1993 A closed-form solution for options with stochastic volatility with applications to bond and currency options *Rev. Financ. Stud.* 6 327
- [84] Dankel T 1991 On the distribution of the integrated square of the Ornstein-Uhlenbeck process SIAM J. Appl. Math. 5 568
- [85] Tejedor V and Metzler R 2010 Anomalous diffusion in correlated continuous time random walks J. Phys. A 43 082002
- [86] Magdziarz M, Metzler R, Szczotka W and Zebrowski P 2012 Correlated continuous-time random walks—scaling limits and Langevin picture J. Stat. Mech. 2012 P04010
- [87] Lévy P 1940 Sur certains processus stochastiques homogènes (On certain homogeneous stochastic processes) Compos. Math. 7 283
- [88] Cameron R H and Martin W T 1945 Transformations of Wiener integrals under a general class of linear transformation Trans. Am. Math. Soc. 58 184
- [89] Cameron R H and Martin W T 1945 Evaluation of various Wiener integrals by use of certain Sturm-Liouville differential equations Bull. Am. Math. Soc. 51 73
- [90] Kac M 1949 On distributions of certain Wiener functionals *Trans. Am. Math. Soc.* 65 1
- [91] Erdös P and Kac M 1947 On the number of positive sums of independent random variables Bull. Am. Math. Soc. 53 1011
- [92] Lamperti J 1958 An occupation time theorem for a class of stochastic processes Trans. Am. Math. Soc. 88 380
- [93] Yor M 2000 Exponential Functionals of Brownian Motion and Related Processes (Berlin: Springer)
- [94] Majumdar S N 2005 Brownian functionals in physics and computer science Curr. Sci. 89 2076
- [95] Perret A, Comtet A, Majumdar S N and Schehr G 2015 On certain functionals of the maximum of brownian motion and their applications J. Stat. Phys. 161 1112
- [96] Boyer D, Dean D S, Mejía-Monasterio C and Oshanin G 2013 Distribution of the least-squares estimators of a single Brownian trajectory diffusion coefficient J. Stat. Mech. 2013 P04017
- [97] Boyer D, Dean D S, Mejía-Monasterio C and Oshanin G 2012 Optimal estimates of the diffusion coefficient of a single Brownian trajectory Phys. Rev. E 85 031136
- [98] Borodin A N and Salminen P 1996 Handbook of Brownian Motion: Facts and Formulae (Basel: Birkhäuser)
- [99] Arkhincheev V E and Baskin E M 1991 Anomalous diffusion and drift in a comb model of percolation clusters *Sov. Phys. JETP* 73 161
- [100] Sandev T, Iomin A, Kantz H, Metzler R and Chechkin A 2016 Comb model with slow and Ultraslow diffusion Math. Model. Nat. Phenom. 11 18
- [101] Lévy P 1939 Sur certains processus stochastiques homogènes Compos. Math. 7 283
- [102] Geman H and Yor M 1993 Bessel processes, asian options, and perpetuities Math. Finance 3 349
- [103] Wilmott P, Dewynne J and Howison S 2000 Option Pricing: Mathematical Models and Computation (Oxford: Oxford Financial Press)

- [104] Oshanin G and Schehr G 2012 Two stock options at the races: Black–Scholes forecasts Quant. Finance 12 1325
- [105] Peters O and Klein W 2013 Ergodicity breaking in geometric Brownian motion Phys. Rev. Lett. 110 100603
- [106] Cherstvy A G, Vinod D, Aghion E, Chechkin A V and Metzler R 2017 Time averaging, ageing and delay analysis of financial time series New J. Phys. 19 063045
- [107] Burlatsky S F, Oshanin G, Mogutov A and Moreau M 1992 Non-Fickian steady flux in a one-dimensional Sinai-type disordered system Phys. Rev. A 45 R6955
- [108] Oshanin G, Mogutov A and Moreau M 1993 Steady flux in a continuous-space Sinai chain J. Stat. Phys. 73 379
- [109] Monthus C and Comtet A 1994 On the flux distribution in a one dimensional disordered system J. Phys. I. 4 635
- [110] Comtet A, Monthus C and Yor M 1998 Exponential functionals of Brownian motion and disordered systems *J. Appl. Probab.* 35 255
- [111] Oshanin G, Rosso A and Schehr G 2013 Anomalous fluctuations of currents in Sinai-type random chains with strongly correlated disorder Phys. Rev. Lett. 110 100602
- [112] Cherstvy A G, Chechkin A V and Metzler R 2013 Anomalous diffusion and ergodicity breaking in heterogeneous diffusion processes New J. Phys. 15 083039
- [113] Cherstvy A G and Metzler R 2014 Non-ergodicity, fluctuations, and criticality in heterogeneous diffusion processes Phys. Rev. E 90 012134
- [114] Oshanin G and Redner S 2009 Helix or coil? Fate of a melting heteropolymer Europhys. Lett. 85 10008
- [115] Metzler R, Jeon J-H, Cherstvy A G and Barkai E 2014 Anomalous diffusion models and their properties: non-stationarity, non-ergodicity, and ageing at the centenary of single particle tracking Phys. Chem. Chem. Phys. 16 24128
- [116] Stefani F D, Hoogenboom J P and Barkai E 2009 Beyond quantum jumps: blinking nanoscale light emitters Phys. Today 62 34
- [117] Lanoiselée Y and Grebenkov D S 2016 Revealing nonergodic dynamics in living cells from a single particle trajectory Phys. Rev. E 93 052146
- [118] Weron A, Janczura J, Boryczka E, Sungkaworn T and Calebiro D 2019 Statistical testing approach for fractional anomalous diffusion classification Phys. Rev. E 99 042149
- [119] Bo S, Schmidt F, Eichhorn R and Volpe G 2019 Measurement of anomalous diffusion using recurrent neural networks Phys. Rev. E. 100 010102
- [120] Thapa S, Lomholt M A, Krog J, Cherstvy A G and Metzler R 2018 Bayesian nested sampling analysis of single particle tracking data: maximum likelihood model selection applied to stochastic diffusivity data Phys. Chem. Chem. Phys. 20 29018
- [121] Cherstvy A G, Thapa S, Wagner C E and Metzler R 2019 Non-Gaussian, non-ergodic, and non-Fickian diffusion of tracers in mucin hydrogels Soft Matter 15 2526
- [122] Jeon J-H and Metzler R 2010 Analysis of short subdiffusive time series: scatter of the time averaged mean squared displacement *J. Phys.* A 43 252001
- [123] Grebenkov D S 2011 Probability distribution of the time-averaged mean-square displacement of a Gaussian process *Phys. Rev.* E 84 031124
- [124] Andreanov A and Grebenkov D S 2012 Time-averaged MSD of Brownian motion J. Stat. Mech. 2012 P07001
- [125] Ślęzak J, Metzler R and Magdziarz M 2019 Codifference can detect ergodicity breaking and non-Gaussianity New J. Phys. 21 053008
- [126] Black F and Scholes M 1973 The pricing of options and corporate liabilities J. Polit. Econ. 81 637
- [127] Merton R C 1971 Optimum consumption and portfolio rules in a continuous-time model J. Econ. Theor. 3 373
- [128] Merton R C 1976 Option pricing when underlying stock returns are discontinuous J. Financ. Econ. 3 125
- [129] Cox J C and Ross S A 1976 The valuation of options for alternative stochastic processes J. Finan. Econom. 3 145
- [130] Dragulescu A A and Yakovenko V M 2002 Probability distribution of returns in the Heston model with stochastic volatility Quant. Finance 2 443
- [131] Ślęzak J, Burnecki K and Metzler R 2019 Random coefficient autoregressive processes describe Brownian yet non-Gaussian diffusion in heterogeneous systems New J. Phys. 21 073056
- [132] Mejía-Monasterio C, Oshanin G and Schehr G 2011 First passages for a search by a swarm of independent random searchers J. Stat. Mech. 2011 P06022
- [133] Mattos T, Mejía-Monasterio C, Metzler R and Oshanin G 2012 First passages in bounded domains: When is the mean first passage time meaningful? Phys. Rev. E 86 031143
- [134] Pulkkinen O and Metzler R 2013 Distance matters: the impact of gene proximity in bacterial gene regulation Phys. Rev. Lett. 110 198101
- [135] Godec A and Metzler R 2016 Universal proximity effect in target search kinetics in the few encounter limit Phys. Rev. X 6 041037
- [136] Grebenkov D, Metzler R and Oshanin G 2018 Strong defocusing of molecular reaction times: geometry and reaction control *Commun. Chem.* 1 96
- [137] Carretero-Campos C, Bernaola-Galván P, Ivanov P C and Carpena P 2012 Phase transitions in the first-passage time of scale-invariant correlated processes Phys. Rev. E 85 011139
- [138] Carpena P, Coronado A V, Carretero-Campos C, Bernaola-Galvan P and Ivanov P C 2015 First-passage time properties of correlated time series with scale-invariant behavior and with crossovers in the scaling *Time Series Analysis and Forecasting* ed I Rojas and H S Pomares (Berlin: Springer)