

Mathematisch-Naturwissenschaftliche Fakultät

Suvendu Sekhar Mondal | Asamanjoy Bhunia | Serhiy Demeshko Alexandra Kelling | Uwe Schilde | Christoph Janiak | Hans-Jürgen Holdt

Synthesis of a Co(II)–imidazolate framework from an anionic linker precursor

gas-sorption and magnetic properties

Suggested citation referring to the original publication: CrystEngComm 16 (2013), pp. 39–42 DOI http://dx.doi.org/10.1039/c3ce42040j

Postprint archived at the Institutional Repository of the Potsdam University in: Postprints der Universität Potsdam Mathematisch-Naturwissenschaftliche Reihe ; 235 ISSN 1866-8372 http://nbn-resolving.de/urn:nbn:de:kobv:517-opus4-94424

CrystEngComm

COMMUNICATION

Cite this: CrystEngComm, 2014, 16, 39

Received 8th October 2013, Accepted 23rd October 2013

Synthesis of a Co(II)-imidazolate framework from an anionic linker precursor: gas-sorption and magnetic properties[†]

Suvendu Sekhar Mondal,^a Asamanjoy Bhunia,^b Serhiy Demeshko,^c Alexandra Kelling,^a Uwe Schilde,^a Christoph Janiak^b and Hans-Jürgen Holdt^{*a}

DOI: 10.1039/c3ce42040j

www.rsc.org/crystengcomm

A Co(II)-imidazolate-4-amide-5-imidate based MOF, IFP-5, is synthesized by using an imidazolate anion-based novel ionic liquid as a linker precursor under solvothermal conditions. IFP-5 shows significant amounts of gas (N₂, CO₂, CH₄ and H₂) uptake capacities. IFP-5 exhibits an independent high spin Co(II) centre and antiferromagnetic coupling.

Zeolitic imidazolate frameworks (ZIFs) are a subclass of metal azolate frameworks, which, in turn, are a subset of crystalline metal–organic frameworks (MOFs).^{1,2} They have many interesting characteristics, including permanently high porosity and exceptional chemical and thermal stability. These properties make ZIFs very promising for applications involving gas storage, gas separation, magnetic properties, catalysts and sensing.^{2–5}

ZIFs are typically synthesized solvothermally, although preparatory procedures for ZIFs, involving mechanochemistry and aqueous media at room temperature and in ionic liquids (ILs), have already been established.⁶ Systematic investigations of isostructural frameworks of a particular deprotonated imidazole and/or its derivative as a linker and different metal based ZIF series may be limited.^{1,2,7} In order to derive an isoreticular series, recently, several examples of metal exchange (transmetalation) within MOFs⁸ and of solvent-assisted linker exchange⁹ within ZIFs have been reported. However, imidazolate anion-based ILs are synthesized,¹⁰ but the applications of ILs in the context of coordination chemistry were restricted.¹¹ For

^a Institut für Chemie, Anorganische Chemie, Universität Potsdam, Karl-Liebknecht-Straße 24-25, 14476 Potsdam, Germany. E-mail: holdt@uni-potsdam.de;

Fax: +49 331 977 5055; Tel: +39 331 977 5180

^b Institut für Anorganische Chemie und Strukturchemie, Heinrich-Heine-Universität Düsseldorf, 40204 Düsseldorf, Germany

 c Institut für Anorganische Chemie, Georg-August-Universität Göttingen,

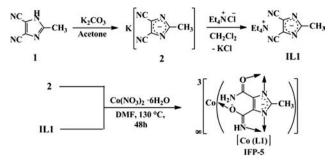
Tammannstraße 4, 37077 Göttingen, Germany

[†] Electronic supplementary information (ESI) available: Detailed experimental procedure, IR spectra, PXRD patterns, TGA traces, table of X-ray data of IFP-5, gas adsorption data. CCDC 942281. For ESI and crystallographic data in CIF or other electronic format see DOI: 10.1039/c3ce42040j the first time, we used an imidazolate anion-based IL as a precursor for MOF synthesis under solvothermal conditions. Here, we report a 2-methylimidazolate-4-amide-5-imidate linker (L1) based MOF, named as IFP-5 (co-centered, IFP = imidazolate framework potsdam), and its gas-sorption and magnetic properties.

IFP-5 ([Co(L1)]·0.5DMF) was synthesized from a solvothermal reaction of tetraethylammonium 4,5-dicyano-2-methylimidazolate (IL1) with $Co(NO_3)_2 \cdot 6H_2O$ in *N*,*N*'-dimethylformamide (DMF; Scheme 1). We have already reported imidazolate-4-amide-5-imidate linker based Zn-frameworks, known as IFPs, from 2-substituted-4,5-dicyanoimidazole precursors under solvothermal conditions in DMF.¹² To get a new, different metal centre based IFP from a neutral linker precursor, 1, we performed all types of reactions with different Co-salts, as mentioned in the synthetic strategies for preparing ZIFs (e.g., solvothermally in DMF, DMA and solvent mixtures and mechanochemically), but reactions did not yield crystalline materials.^{12b} Hence, a 4,5-dicyano-2-methylimidazole linker (1) was modified to an ionic liquid precursor (IL1), wherein the linker is pre-ionized as a 4,5-dicyano-2-methylimidazolate anion. IFP-5 formed as a fine and pure crystalline material by using the IL precursor under solvothermal conditions in DMF (Fig. S1, ESI⁺). The anion (4,5-dicyano-2-methylimidazolate) of the ionic liquid acts as a source of the linker, while the counter cation (tetraethylammonium) is not involved in the coordination bonding, facilitating only structure growth. Implementation of the idea of utilization of the ionic liquid in the context of coordination polymers has been previously reported.¹³ 2D/3D frameworks are formed by changing the anion of the ionic liquid with various polarities/hydrophobicities under ionothermal conditions.^{13,14} In case of synthesis of anionic zeolites or anionic metal-organic frameworks, ionic liquids act as solvents and templates wherein the cation of the ionic liquids participates in the frameworks.¹⁴ Moreover, the majority of porous MOFs including ZIFs feature charge-neutral frameworks.¹⁻³ In our study, we used ionic liquid as a linker precursor; interestingly, the charge-neutral framework is formed.



View Article Online



Scheme 1 Synthesis of IFP-5 from potassium imidazolate (2) and the ionic liquid precursor (IL1).

The original idea behind such synthetic approaches was to eliminate the competition between template-framework and solvent-framework interactions that are present in normal solvothermal reactions. However, the cation (tetraethylammonium) in ionic liquid is large and bulky, leading to the growth of hydrophobic character in the ionic liquid that alters the balance of chemistry, preventing favorable solvent-framework interactions and enhancing the formation of 3D framework.^{13d} Moreover, potassium imidazolate salt (2) also yielded the powder material of IFP-5 which is not suitable for single X-ray crystallographic measurement. A suitable crystalline material of IFP-5 for single X-ray measurement is only formed by reacting Co(NO₃)₂·6H₂O and IL1 under solvothermal conditions. Therefore, the cation of the ionic liquid for the synthesis of IFP-5 plays a vital role as a structure directing agent for the growth of crystals.

The structure of **IFP-5** was determined by single-crystal X-ray crystallography and was found to be isostructural to Zn based IFP-1.^{12b} **IFP-5** crystallizes in the highly symmetric rhombohedral space group $R\bar{3}$ (see ESI† for details). The cobalt ion in the **IFP-5** structure is penta-coordinated by the imidazolate–amidate–imidate linkers to form a distorted trigonal–bipyramidal geometry (Fig. 1a). The structure possesses 1D hexagonal channels running along 0, 0, *z*; 1/3, 2/3, *z*; and 2/3, 1/3, *z*. The methyl groups protrude into the open channels and determine their accessible diameter (Fig. 1b). By considering the van der Waals radii, the accessible diameter of

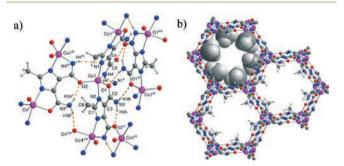


Fig. 1 a) The crystal structure of IFP-5 showing the trigonalbipyramidal coordination environment of Co^{II}, the coordination mode of linker L1, and the hydrogen bonds (dotted lines). For the symmetry codes and the hydrogen bonds, see ESI.† b) Hexagonal channels in IFP-5 (the methyl substituent at the linker L1) are presented in a space filling mode (pink Co, blue N, red O, dark gray C, light gray H).

the channels in IFP-5 was estimated to be 3.8 Å. Calculations with the PLATON toolkit indicated that IFP-5 contains 40.8% void space (see ESI[†]).

Thermogravimetric analysis (TGA) of as-synthesized **IFP-5** indicated a gradual weight-loss step of 13.7% (calculated 14.0%) at 25–310 °C corresponding to partial loss of guest species DMF, followed by the decomposition of framework (Fig. S10, ESI†). TGA trace shows that after removal of the solvent, **IFP-5** is stable up to 300 °C. The material was activated at 200 °C and 10^{-3} mbar of pressure for 24 h. The powder X-ray diffraction pattern (PXRD) of the activated sample exhibited sharp diffraction peaks similar to those of the as-synthesized sample. Thus, the porous framework maintained the crystal-line integrity even without solvent molecules (Fig. S5, ESI†).

For gas sorption studies, the bulk material of IFP-5 was prepared from the ionic liquid precursor. The gas sorption isotherms were recorded for N2, H2, CH4, and CO2 gases at various temperatures at 1 bar. N2 sorption of IFP-5 at 77 K revealed a reversible type-I isotherm characteristic of microporous materials and of the H4 type hysteresis loop which is often associated with narrow slit-like pores (Fig. 2a).¹⁵ The observed hysteresis is similar to previously reported MOFs.¹⁶ The estimated Brunauer-Emmett-Teller (BET) surface area for IFP-5 was found to be 649 m² g⁻¹, and total pore volume was 0.30 cm³ g⁻¹. At 77 K and 1 bar, the total H_2 sorption capacity was 1.44 wt% for IFP-5 (Fig. 2a, inset). However, H₂ uptake capacity is slightly higher than those of ZIFs (ZIF-8, 1.29 wt%;^{1c} ZIF-11, 1.37 wt%^{1c}). The CO_2 sorption measurements at 195, 273 and 298 K show typical type-I isotherms with high uptake (Fig. 2b). At 195 K, a steep rise was observed at relatively low pressure in the adsorption branch of CO₂, indicating the presence of a permanent micropore in IFP-5. The uptake of CO₂ by IFP-5 at 298 K and 1 bar was 40 cm³ g⁻¹. A similarly high uptake was found by Yaghi and co-workers for ZIF-69 and ZIF-82 (35.5 cm³ g⁻¹, 1 bar, 298 K) which were synthesized by using imidazolates containing the functional groups Cl and CN.² However, strong interactions are expected between the polar functional groups (amide and imidate) in IFP-5 and CO₂, which have a significant quadrupole moment. To further understand the adsorption properties, the isosteric heats of adsorption were calculated from the CO₂ adsorption isotherms at 273 K and 298 K (Fig. S12, ESI[†]). At zero loading, the Q_{st} value ($-\Delta H$) is 33.2 kJ mol⁻¹ which is comparable with those for MOFs.³ Upon increasing the loading amount, the Q_{st} value decreases rapidly to 27 kJ mol⁻¹ which is still well above the heat of liquefaction of bulk CO₂ at 17 kJ mol⁻¹. The high $Q_{\rm st}$ value can be attributed to the high polar framework and the pore size effect. The methane sorption capacity for IFP-5 at 273 K was estimated to be 29.6 cm³ g⁻¹. The channel diameter of IFP-5 (3.8 Å) is slightly lower than that of Zn-based IFP-1^{12b} (4.2 Å); hence, the gas uptake capacity and BET surface area are slightly lower than those of IFP-1.^{12b} Selectivity depends not only on the size of the gas components (kinetic diameter: CO2 3.3 Å, N2 3.6 Å and CH4 3.8 Å) but also on the polarizability of the surface and of the gas components.

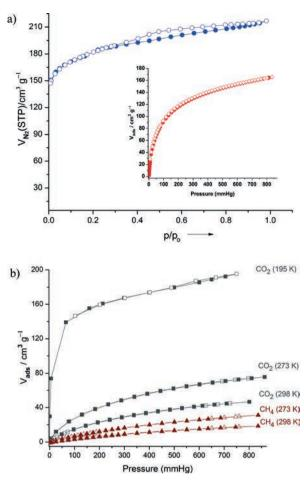


Fig. 2 a) The N₂-sorption isotherm and H₂ sorption isotherm (inset) at 77 K and 1 bar. b) CO_2 and CH_4 sorption isotherms. Adsorption and desorption branches are indicated by closed and open symbols, respectively.

Additionally, the chemical stability of IFP-5 was analyzed by suspending IFP-5 for 7 days in boiling methanol, benzene and water (Fig. S6–S8, ESI†), conditions that reflect extreme operational parameters of typical industrial chemical processes. After such extensive treatments, IFP-5 maintained its fully crystalline integrity in methanol and benzene as confirmed by powder X-ray diffraction, but in boiling water, the material irreversibly transformed to a so-far unknown crystalline phase after 24 h. It can be concluded that the polar water molecules attack the unsaturated pentacoordinated Co center of the IFP-5 structure.

The temperature dependent magnetic susceptibility for **IFP-5** was measured in the range of 2 to 295 K at a magnetic field of 0.5 T. At 295 K, the measured value for the magnetic moment of **IFP-5** is $\mu_{\text{eff}} = 4.18\mu_{\text{B}}$ (Fig. S13, ESI[†]) *via* the spin only formula $\mu_{\text{eff}} = g(S(S + 1))^{1/2}\mu_{\text{b}}$, where *g* for a free electron is 2.002 and *S* is the total spin of the Co(II) centers (half of the number of unpaired electrons); the value of μ_{eff} can be calculated for Co(II) high spin (S = 3/2) and Co(II) low spin (S = 1/2) complexes by neglecting spin–orbit interaction. The calculated values of $\mu_{\text{eff}}/\mu_{\text{B}}$ are 3.87 for a Co(II) high spin center and 1.73 for a Co(II) low spin center. Therefore,

IFP-5 with an experimental value of $\mu_{\rm eff} = 4.18\mu_{\rm B}$ exhibits one independent high spin Co(II) center. A slightly higher experimental value of $\mu_{\rm eff}/\mu_{\rm B}$ is consistent with the literature and caused by small spin-orbit couplings of 3d metal centers.^{4a} Furthermore, the $\mu_{\rm eff}/\mu_{\rm B}$ vs. T curve (Fig. S13, ESI†) shows a typical behavior of paramagnetic metal centers by decreasing $\mu_{\rm eff}/\mu_{\rm B}$ with decreasing temperature up to a value of 1.45 (0.26 emu·K) at 2 K, suggesting antiferromagnetic coupling.^{4a} The Curie–Weiss law,

$$\chi_{\rm M} = C/(T - \theta)$$

[*C* – Curie constant, *T* – temperature, θ – Curie–Weiss constant (or temperature)], supports this fact with a negative Weiss-temperature of θ = –31.2 K, obtained by the application of reciprocal susceptibility *vs.* temperature (Fig. S14, ESI[†]) and the extrapolation to $\chi_{\rm M}^{-1}$ = 0.

Thus, it can be summarised that neutral imidazoles may not fabricate MOFs solvothermally in DMF. Therefore, in an alternative way, neutral imidazoles can be deprotonated in the presence of metal carbonate to form imidazolate salt. By choosing the suitable cation, ionic liquid (or organic salt) can be easily synthesized. Such imidazolate anion-based ionic liquid or metal imidazolate salt might be useful for the fabrication of stable MOFs solvothermally. The cation of the ionic liquid acts as a structure directing agent, and the pre-ionized imidazolate anion acts as a source of linker. Such modification of a linker to an ionic liquid can be useful for other triazoles and tetrazoles or their derivatives. Based on such a novel approach, we synthesized a MOF (IFP-5). Gas sorption properties of IFP-5 are comparable with and higher than those of IFP-1 and some reported ZIFs, respectively. IFP-5 shows an independent high spin Co(II) centre ($\mu_{eff} = 4.18\mu_B$) and antiferromagnetic coupling. Moreover, research extending this ionic liquid approach using other transition metal ions is in progress.

Acknowledgements

This work was financially supported by the Priority Program 1362 of the German Research Foundation on "Metal–Organic Frameworks."

Notes and references

- (a) A. Phan, C. J. Doonan, F. J. Uribe-Romo, C. B. Knobler, M. O'Keeffe and O. M. Yaghi, Acc. Chem. Res., 2010, 43, 58–67; (b) R. Banerjee, A. Phan, B. Wang, C. Knobler, H. Furukawa, M. O'Keeffe and O. M. Yaghi, Science, 2008, 319, 939–943; (c) K. S. Park, Z. Ni, A. P. Côté, J. Y. Choi, R. Huang, F. J. Uribe-Romo, H. K. Chae, M. O'Keeffe and O. M. Yaghi, Proc. Natl. Acad. Sci. U. S. A., 2006, 103, 10186–10191.
- 2 R. Banerjee, H. Furukawa, D. Britt, C. Knobler, M. O'Keeffe and O. M. Yaghi, *J. Am. Chem. Soc.*, 2009, **131**, 3875–3877.
- 3 K. Sumida, D. L. Rogow, J. A. Mason, T. M. McDonald,
 E. D. Bloch, Z. R. Herm, T. H. Bae and J. R. Long, *Chem. Rev.*, 2012, 112, 724–781.

- 4 (*a*) P. Mahata, D. Sarma and S. Natarajan, *J. Chem. Sci.*, 2010, 122, 19–35; (*b*) P. W. Roesky, A. Bhunia, Y. Lan, A. K. Powell and S. Kureti, *Chem. Commun.*, 2011, 47, 2035–2037.
- 5 (a) C. Chizallet, S. Lazare, D. Bazer-Bachi, F. Bonnier,
 V. Lecocq, E. Soyer, A.-A. Quoineaud and N. Bats, *J. Am. Chem. Soc.*, 2010, 132, 12365–12377; (b) G. Lu and
 J. T. Hupp, *J. Am. Chem. Soc.*, 2010, 132, 7832–7833.
- 6 (a) P. J. Beldon, L. Fábáin, R. S. Stein, A. Thirumurugan,
 A. K. Cheetham and T. Friscic, *Angew. Chem., Int. Ed.*, 2010, 49, 9640–9643; (b) Y. Pan, Y. Liu, G. Zeng, L. Zhao and Z. Lai, *Chem. Commun.*, 2011, 47, 2071–2073; (c) S. Chen, J. Zhang,
 T. Wu, P. Feng and X. Bu, *Dalton Trans.*, 2010, 39, 697–699.
- 7 W. Morris, B. Leung, H. Furukawa, O. K. Yaghi, N. He,
 H. Hayashi, Y. Houndonougbo, M. Asta, B. B. Laird and
 O. M. Yaghi, *J. Am. Chem. Soc.*, 2010, 132, 11006–11008.
- 8 Z. Zhang, L. Zhang, L. Wojtas, P. Nugent, M. Eddaoudi and M. J. Zaworotko, J. Am. Chem. Soc., 2012, 134, 924–927.
- 9 (a) O. Karagiaridi, W. Bury, A. A. Sarjeant, C. L. Stern,
 O. K. Farha and J. T. Hupp, *Chem. Sci.*, 2012, 3, 3256–3260;
 (b) M. Kim, J. F. Cahill, Y. Su, K. A. Prather and S. M. Cohen, *Chem. Sci.*, 2012, 3, 126–130.
- 10 A. R. Katritzky, S. Singh, K. Kirichenko, M. Smiglak, J. D. Holbrey, W. M. Reichert, S. K. Spear and R. D. Rogers, *Chem.-Eur. J.*, 2006, 12, 4630–4641.
- (a) B. Mallick, H. Kierspel and A.-V. Mudring, J. Am. Chem. Soc., 2008, 130, 10068–10069; (b) B. Mallick, B. Balke, C. Felser and A.-V. Mudring, Angew. Chem., Int. Ed., 2008, 47, 7635–7638.

- (a) F. Debatin, K. Behrens, J. Weber, I. A. Baburin, A. Thomas, J. Schmidt, I. Senkovska, S. Kaskel, A. Kelling, N. Hedin, Z. Bacsik, S. Leoni, G. Seifert, C. Jäger, C. Günter, U. Schilde, A. Friedrich and H.-J. Holdt, *Chem.-Eur. J.*, 2012, 18, 11630-11640; (b) F. Debatin, A. Thomas, A. Kelling, N. Hedin, Z. Bacsik, I. Senkovska, S. Kaskel, M. Junginger, H. Müller, U. Schilde, C. Jäger, A. Friedrich and H.-J. Holdt, *Angew. Chem., Int. Ed.*, 2010, 49, 1258-1262; (c) S. S. Mondal, A. Bhunia, I. A. Baburin, C. Jäger, A. Kelling, U. Schilde, G. Seifert, C. Janiak and H.-J. Holdt, *Chem. Commun.*, 2013, 49, 7599-7601; (d) S. S. Mondal, S. Dey, I. A. Baburin, A. Kelling, U. Schilde, G. Seifert, C. Janiak and H.-J. Holdt, *CrystEngComm*, 2013, 15, 9394-9399.
- 13 (a) E. R. Parnham and R. E. Morris, Acc. Chem. Res., 2007, 40, 1005–1013; (b) R. E. Morris and X. Bu, Nat. Chem., 2010, 2, 353–361; (c) Z. Lin, D. S. Wragg, J. E. Warren and R. E. Morris, J. Am. Chem. Soc., 2007, 129, 10334–10335; (d) R. E. Morris, Chem. Commun., 2009, 2990–2998.
- 14 (a) Z. Lin, D. S. Wragg and R. E. Morris, *Chem. Commun.*, 2006, 2021–2023; (b) D. N. Dybtsev, H. Chun and K. Kim, *Chem. Commun.*, 2004, 1594–1595; (c) E. R. Parnham and R. E. Morris, *J. Mater. Chem.*, 2006, 16, 3682–3684.
- 15 K. S. W. Sing, D. H. Everett, R. A. Haul, L. Moscou, R. A. Pierotti, J. Rouquérol and T. Siemieniewska, *Pure Appl. Chem.*, 1985, 57, 603–619.
- 16 (a) D. Liu, Z. Xie, L. Ma and W. Lin, *Inorg. Chem.*, 2010, 49, 9107–9109; (b) S.-M. Zhang, Z. Chang, T.-L. Hu and X.-H. Bu, *Inorg. Chem.*, 2010, 49, 11581–11586.